



# A new species of the freshwater crab genus Potamonemus Cumberlidge & Clark, 1992 (Crustacea, Potamonautidae) endemic to the forested highlands of southwestern Cameroon, Central Africa

Pierre A. Mvogo Ndongo<sup>1,2</sup>, Thomas von Rintelen<sup>2</sup>, Neil Cumberlidge<sup>3</sup>

l Département de Gestion des Écosystèmes Aquatiques, Institut des Sciences Halieutiques, Université de Douala à Yabassi, PO. Box. 7236, Douala-Bassa, Cameroun 2 Museum für Naturkunde, Leibniz Institute for Evolution and Biodiversity Science, Invalidenstraße 43, 10115, Berlin, Germany 3 Department of Biology, Northern Michigan University, Marquette, MI, 49855-5376, USA

Corresponding author: Pierre A. Mvogo Ndongo (mpierrearmand@yahoo.fr)

Academic editor: C. Magalhães | Received 21 November 2020 | Accepted 12 January 2021 | Published 15 February 2021

http://zoobank.org/36B25C08-43C8-4622-9189-B4F692651CFB

**Citation:** Mvogo Ndongo PA, von Rintelen T, Cumberlidge N (2021) A new species of the freshwater crab genus *Potamonemus* Cumberlidge & Clark, 1992 (Crustacea, Potamonautidae) endemic to the forested highlands of southwestern Cameroon, Central Africa. ZooKeys 1017: 111–125. https://doi.org/10.3897/zookeys.1017.60990

#### **Abstract**

A new species of freshwater crab of the genus *Potamonemus* Cumberlidge & Clark, 1992 is described from Mount Manengouba Reserve and Bakossi National Park in the tropical rainforests of southwestern Cameroon, Central Africa. *Potamonemus man* sp. nov. is recognized by characters of the carapace and chelipeds. In addition, a phylogenetic analysis based on partial sequences of three mitochondrial DNA genes (COI, 12S rRNA, and 16S rRNA) that included representatives of all other freshwater crab genera found in Cameroon recovered each of the new species as a distinct lineage. A diagnosis and illustrations of the new species are provided, and it is compared to the other species of *Potamonemus*. Brief notes are provided on the ecology of the new species and the two other species of *Potamonemus*. An identification key to the species of *Potamonemus* is provided. The conservation status of the genus is discussed.

#### Keywords

Afrotropical region, conservation, identification key, mtDNA, taxonomy

#### Introduction

Potamonemus Cumberlidge & Clark, 1992 is one of five genera of freshwater crabs currently known from Cameroon. The other four species are Buea Cumberlidge, Mvogo Ndongo, Clark & Daniels, 2019, Louisea Cumberlidge, 1994, Potamonautes MacLeay, 1838, and Sudanonautes Bott, 1955 (Cumberlidge 1987, 1989, 1993a, b, c, 1994a, b; 1999; Cumberlidge and Boyko 2001; Cumberlidge and Clark 1992; Cumberlidge et al. 2019; Mvogo Ndongo et al. 2017a, b, c, 2018, 2019, 2020). Potamonemus was originally established as a monotypic genus for P. mambilorum Cumberlidge & Clark, 1992, and in the following year two more species were described, namely P. asylos Cumberlidge, 1993 and P. sachsi Cumberlidge, 1993. Subsequent phylogenetic analyses of the Afrotropical freshwater crab fauna (Daniels et al. 2006, 2015) supported the close relationship between *P. mambilorum* and *P. sachsi* but indicated that *P.* asylos formed a separate genetic lineage from these two species. Recently, P. asylos was assigned to a new genus, Buea Cumberlidge, Mvogo Ndongo, Clark & Daniels, 2019. Mvogo Ndongo et al. (2020) recently described three additional Buea species, including B. bangem Myogo Ndongo, von Rintelen, Tomedi-Tabi & Cumberlidge, 2020, B. mundemba Mvogo Ndongo, von Rintelen & Cumberlidge in Mvogo Ndongo, von Rintelen, Tomedi-Tabi and Cumberlidge 2020, and B. nlonako Mvogo Ndongo, von Rintelen & Cumberlidge in Mvogo Ndongo, von Rintelen, Tomedi-Tabi and Cumberlidge 2020.

Cumberlidge et al. (2019) and Mvogo Ndongo et al. (2020) established that *Buea* is endemic to southwestern Cameroon and that *Potamonemus* is a more widely distributed genus, with a range including southwestern Cameroon and eastern Nigeria. Cumberlidge et al. (2019) revised the diagnostic characters of *Potamonemus* as a 2-segmented mandibular palp lacking a lobe or anterior flap at the junction between the two segments, a G1 with a slim, outward-curving and elongated TA (TA/SS 0.63) that lacks marginal setae and tapers to a pointed tip, and a G2 with a remarkably short TA (TA/SS 0.13). The three protected areas surveyed in the present study for freshwater decapods are located in a region of southwestern Cameroon which has been recognised as a biodiversity hotspot for several other freshwater taxa.

Extensive systematic surveys carried out from 2017 to 2020 in the lowland and upland zones of the tropical rainforests of southwestern Cameroon resulted in the collection of several new taxa, including a new species of *Potamonemus*. The purpose of the present study is to describe this new species using an integrative approach based on morphological characters and molecular genetic data and to provide a key to the three species now assigned to this genus. The molecular analysis based on three partial mitochondrial genes (COI, 12S rRNA, and 16S rRNA) also recovers the three species as separate genetic lineages within *Potamonemus*. For all the species treated in this study we also provide notes on their ecology and conservation.

#### Materials and methods

# Sampling

Field surveys of freshwater decapods were conducted in 2017 at Mount Manengouba Reserve and Bakossi National Park, and in 2018 and 2020 at Nlonako Ecological Reserve. Survey transects were made in each study area. Crabs were collected from small rivers using nylon fishnets and dip nets, and near small permanent streams where crabs were found in puddles, under fallen leaves, under stones, and in burrows. The amount of disturbance of the habitat and the various threats to freshwater organisms, including to freshwater crabs, were evaluated during structured discussions with local people.

# Morphological analyses

All measurements (in mm) were taken with digital callipers. The terminology used follows Cumberlidge (1999), and the classification follows Ng et al. (2008). Characters of the gonopods, carapace, thoracic sternum, chelipeds, third maxillipeds, and mandibles were examined in detail, and photographs were taken using a Leica microscope (model Z16A POA), LAS V4, and Helicon Focus 6.7.1 software. Post processing of the images was undertaken using Adobe Photoshop CC5 and Photo Impact. The newly collected specimens were deposited in the Museum für Naturkunde, Berlin, Germany (**ZMB**). Other material is deposited in the Institute of Fisheries and Aquatic Sciences, University of Douala at Yabassi (**IFAS**).

#### Abbreviations used

A	pleonal (abdominal) segment or	G1	male first gonopod;		
	pleomere;	G2	male second gonopod;		
A5/A6	sulci between adjacent pleomeres;	P2-5	pereiopods 2–5 or ambulatory		
a.s.l.	above sea level;		legs 1–4;		
CW	carapace width measured at wid-	SS	subterminal segment of G1 or G2;		
	est point;	<b>S4/E4</b>	(S4/E4, S5/E5, S6/E6, S7/E7)		
CL	carapace length measured along		episternal sulci between adjacent		
	medial line from anterior to pos-		thoracic sternites and episternites;		
	terior margin;	S	thoracic sternite;		
CH	carapace height measured at maxi-	<b>S1/S2</b>	(or \$2/\$3, \$4/\$5, \$5/\$6, \$6/\$7)		
	mum height of cephalothorax;		sternal sulci between adjacent tho-		
E	episternite;		racic sternites;		
FW	front width measured along ante-	TA	terminal article of G1 or G2;		
	rior frontal margin between inner	TS	terminal segment of mandibu-		
	angles of orbits;		lar palp.		

Details for DNA extraction, DNA sequencing, PCR, and molecular phylogenetic analyses are given by Mvogo Ndongo et al. (2019, 2020). All sequences used in this study are given in Table 1.

# Systematic account

Infraorder Brachyura Latreille, 1802 Superfamily Potamoidea Ortmann, 1896 Family Potamonautidae Bott, 1970 Subfamily Potamonautinae Bott, 1970

#### Potamonemus man sp. nov.

http://zoobank.org/58FD0C15-4CB9-4561-8453-B98255BBEE25

Figures 1d, 2d, 3d, 4d, 5g, h, l, 6j–l, 7d, h Common name: Man Lake freshwater crab

**Holotype.** Adult & (CW 24.51 mm, CL 17.09 mm, CH 9.62 mm, FW 7.62 mm), Cameroon, Southwest Region, Mount Manengouba Ecological Reserve, Man Lake, Mount Manengouba (5.02414, 9.82142), 1,958 m a.s.l., 14 March 2017, coll. P.A. Mvogo Ndongo (ZMB Crust. 30320).

Paratypes. 1 adult & (CW 21.37 mm, CL 15.61 mm, CH 8.45 mm, FW 6.69 mm), 1 adult ♀ (CW 23.55 mm, CL 16.87 mm, CH 10.09 mm, FW 7.60 mm), CAMEROON, Southwest Region, Mount Manengouba Ecological Reserve, Man Lake, Mount Manengouba (5.03604, 9.82906), 1,958 m a.s.l., 14 March 2017, coll. P.A. Mvogo Ndongo (ZMB Crust. 30324). 2 adult ♂ (CW 20.12 mm, CL 14.64 mm, CH 7.92 mm, FW 6.76 mm; CW 20.40 mm, CL 14.73 mm, CH 8.16 mm, FW 6.63 mm); 3 subadult & (CW 18.46 mm, CL 13.89 mm, CH 7.40 mm, FW 6.16 mm; CW 19.38 mm, CL 13.78 mm, CH 7.78 mm, FW 6.63 mm; CW 14.05 mm, CL 10.67 mm, CH 5.84 mm, FW 5.30 mm), CAMEROON, Southwest Region, Mount Manengouba Ecological Reserve, Man Lake, Mount Manengouba (5.03604, 9.82906), 1,958 m a.s.l., 14 March 2017, coll. P.A. Mvogo Ndongo (IFAS-017); 4 adult ♀ (CW 19.39 mm, CL 14.07 mm, CH 7.74 mm, FW 6.48 mm; CW 17.37 mm, CL 12.46 mm, CH 6.94 mm, FW 6.33 mm; CW 16.88 mm, CL 12.06 mm, CH 6.36 mm, FW 5.20 mm), Cameroon, Mount Manengouba Ecological Reserve, Man Lake, Mount Manengouba (5.03604, 9.82906), 1,958 m a.s.l., 14 March 2017, coll. P.A. Mvogo Ndongo (IFAS-018).

Other material. Bakossi National Park (Figs 1c, 2c, 3c, 4c, 5e, f, j, 6g–i, 7c, g). 1 adult ♂ (CW 30.41 mm, CL 20.57 mm, CH 12.50 mm, FW 9.32 mm), 1 adult ♀ (CW 27.48 mm, CL 20.06 mm, CH 11.31 mm, FW 8.19 mm), CAMEROON, Southwest Region, Bakossi National Park (5.031083, 9.687528), 1,253 m a.s.l., 15 March 2017, coll. P. A. Mvogo Ndongo (ZMB Crust. 30328). 5 adult ♂ (CW 27.61 mm, CL 19.37mm, CH 11.39 mm, FW 8.65 mm; CW 26.54 mm, CL 19.09 mm, CH 10.80 mm, FW 9.13 mm; CW 25.55 mm, CL 18.68 mm, CH 10.58 mm, FW 8.41 mm; CW 25.3 mm,

**Table 1.** Species and specimens of *Louisea*, *Buea*, *Potamonemus*, *Sudanonautes*, and *Potamonautes* and the outgroup taxa included in the molecular analysis. All measurements in mm.

Species	Locality	Museum number	Reference study	GenBank accession number		
				CO1	12S rRNA	16S rRNA
Louisea nkongsamba (CW 20.0)	Mt. Nlonako	ZMB Crust. 31618	Mvogo Ndongo et al. 2019	MN188072	MN217386	MN217393
Louisea balssi (CW 14.8)	Manengouba	ZMB Crust.29628	Mvogo Ndongo et al. 2019	MN188070	MN217384	MN217391
Louisea edeaensis (CW 17.2)	Lake Ossa	LZUY 15-3 (T351-30)	Mvogo Ndongo et al. 2017c	KY964474	KY964479	KY964472
Buea mundemba. (CW 26.2)	Korup N. P.	ZMB Crust. 30321	Mvogo Ndongo et al. 2019	MN188069	MN217388	MN217396
Buea bangem (CW 26.5)	Bakossi N.P.	IFAS-010	Mvogo Ndongo et al. 2020	MT019691	MT021447	-
Buea asylos (CW 25.4)	Buea and Kumba	NHM 1994.588-591	Daniels et al. 2015	KP640489	KP640410	KP640453
Potamonemus man sp. nov	Bakossi N. P.	ZMB Crust. 30328	Mvogo Ndongo et al. 2019	MN188067	MN217390	MN217398
Potamonemus man sp. nov	Mt. Manengouba R.	ZMB Crust. 30320	Present study	GenBank (submitted by the first author)	_	_
Potamonemus mambilorum	Southwest Cameroon	NHM 1991.183	Daniels et al. 2015	-	KP640409	KP640452
Potamonemus sachsi	Southwest Cameroon	NMU09.04.1983	Daniels et al. 2015	-	AY803490	AY803530
Potamonautes idjiwiensis	D. R. Congo	SAM A78437	Daniels et al. 2015	KP640481	KP640402	KP640446
Potamonautes obesus	Tanzania	Unaccessioned	Daniels et al. 2015	AY803647	AY803497	AY803537
Afrithelphusa monodosa	Guinea	NMU 25.IV.2005.C	Daniels et al. 2015	KP640469	KP640386	KP640430
Globonautes macropus	Liberia	NMU VII. 1988	Daniels et al. 2015	-	KP640391	KP640435
Sudanonautes aubryi	Cameroon	LZUY-06	Mvogo Ndongo et al. 2017c	KY069938	KY964475	KY069950
Sudanonautes tiko	Cameroon	ZMB Crust.29628	Mvogo Ndongo et al. 2017c	KY069941	KY964476	KY069954

LZUY: Zoological Collection of the Laboratory of Zoology, University of Yaounde 1, Cameroon; NHM: Natural History Museum, London, UK; NMU: Northern Michigan University Museum, USA; NP, National park; ZMB: Museum für Naturkunde, Berlin, Germany.

CL 18.05 mm, CH 10.70, FW 8.41 mm) (IFAS-014); 2 subadult ♂ (CW 22.17 mm, CL 15.76 mm, CH 9.04 mm, FW 7.35 mm; CW 22.02 mm, CL 15.67 mm, CH 9.06 mm, FW 7.49 mm; CW 22.04 mm, CL 16.00 mm, CH 9.22 mm, FW 7.65 mm; CW 21.35 mm, CL 15.19 mm, CH 8.76 mm, FW 6.81 mm), CAMEROON, Southwest Region, Bakossi National Park (5.031083, 9.687528), 1,248 m a.s.l., 15 March 2017, coll. P.A. Mvogo Ndongo (IFAS-015). 2 subadult ♀ (CW 23.76 mm, CL 17.57 mm, CH 9.88 mm, FW 7.68 mm; CW 23.31 mm, CL 16.63 mm, CH 9.08 mm, FW 7.59 mm), CAMEROON, Southwest Region, Bakossi National Park (05.031083, 9.687528), 1,248 m a.s.l., 15 March 2017, coll. P.A. Mvogo Ndongo (IFAS-016).

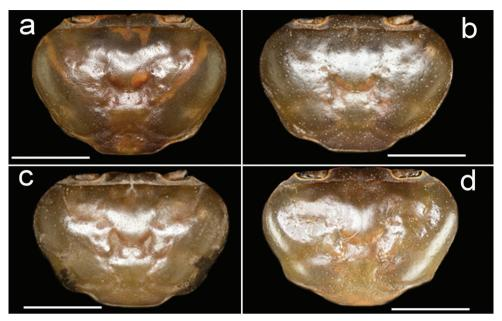
**Diagnosis.** Carapace anterior surface smooth except for faint urogastric groove (Fig. 1d). Broad epimeral (longitudinal) suture on carapace sidewall (branchiostegite) dividing carapace sidewall into 2 regions, vertical (pleural) groove lacking (Fig. 1d). Outer lower margin of cheliped merus lined by small, blunt teeth, inner lower margin smooth, distal meral tooth distinct, pointed (Fig. 3d). Major chela dactylus straight (not arched) (Fig. 5g). Sternal sulcus S2/S3 completely traversing sternum; S3/S4 incomplete, reduced to 2 short, distinct notches on each side of sternum (Fig. 3d). G1



**Figure 1.** Species of *Potamonemus* from southwestern Cameroon, whole animal, dorsal view **a** largest adult male (CW 29 mm) of *P. mambilorum* from Mount Nlonako (ZMB Crust. 32428) **b** adult male (CW 28 mm) of *P. mambilorum* from small stream on Mount Manengouba (ZMB Crust. 30326) **c** adult male (CW 31 mm) of *P. man* sp. nov. from Bakossi National Park (ZMB Crust. 30328) **d** adult male, holotype (CW 25 mm) of *P. man* sp. nov. from Man Lake, Mount Manengouba (ZMB Crust. 30320). Scale bars: 15 mm (**a**), 16 mm (**b**), 17 mm (**c**), 16 mm (**d**).

with long TA (TA/SS 0.66), slim, curving outward, lacking marginal setae, tapering to pointed tip; G2 TA remarkably short (TA/SS 0.13) (Fig. 6j, l). A small species, mature between CWs 20–25 mm.

**Description.** Carapace ovoid, medium height (CH/FW 1.17), wide (CW/FW 3.19); carapace surface smooth; postfrontal crest distinct, completely traversing carapace, lateral ends meeting anterolateral margins (Fig. 1d); exorbital tooth low, distinct; intermediate, epibranchial teeth each reduced to small granule (Fig. 4d); anterolateral margin behind epibranchial tooth smooth (Fig. 4d). Carapace branchiostegite with prominent epimeral suture dividing wall into subhepatic/suborbital, pterygostomial regions; vertical (pleural) suture faint (Fig. 3d). Sternal sulcus S2/S3 deep, completely traversing sternum; S3/S4 incomplete, reduced to 2 short, distinct notches on each side of sternum (Fig. 3d); margins of S3, S4 raised, broad (Fig. 3d); episternal sulci S4/E4, S5/E5, S6/E6 faint or missing, S7/E7 complete (Fig. 3d). Mandibular palp 2-segmented; medium-sized anterior lobe at junction between segment (0.25 × TS length; Fig. 7h). Third maxillipeds filling entire buccal cavern, except for transversely oval, efferent respiratory openings in superior lateral corners; ischium smooth, lacking vertical groove; exopod lacking flagellum (Fig. 7d).

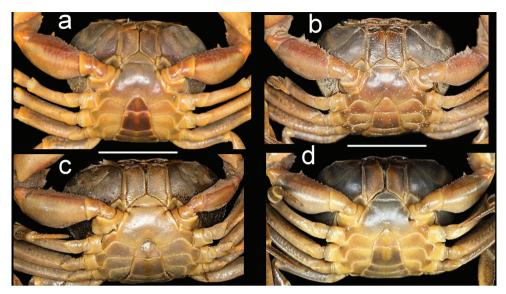


**Figure 2.** Species of *Potamonemus* from southwestern Cameroon, dorsal view **a** largest adult male (CW 29 mm) of *P. mambilorum* from Mount Nlonako (ZMB Crust. 32428) **b** adult male (CW 28 mm) of *P. mambilorum* from small stream on Mount Manengouba (ZMB Crust. 30326) **c** adult male (CW 31 mm) of *P. man* sp. nov. from Bakossi National Park (ZMB Crust. 30328) **d** adult male, holotype (CW 25 mm) of *P. man* sp. nov. from Man Lake, Mount Manengouba (ZMB Crust. 30320). Scale bars: 13 mm (**a**), 13 mm (**b**), 14 mm (**c**), 11 mm (**d**).

Male chelipeds greatly unequal, right cheliped larger than left (Figs 1d, 5g, h). Movable finger (dactylus), fixed finger (pollex of propodus) of right (major) chela both slim, elongated; fixed finger with 3 large pointed teeth (2 proximal, 1 distal); movable finger relatively stout, straight (not highly arched), with 4 small but distinct teeth (2 proximal, 2 distal; Fig. 5g). Left (minor) chela dactylus, propodus smaller than right chela, with small teeth on occluding margins (Fig. 5h). Inner inferior margin of cheliped merus lined by small teeth, outer inferior margin smooth; distal meral tooth large, pointed (Fig. 5d). Cheliped carpus inner margin with large pointed distal tooth; proximal tooth much smaller, followed by granule (Fig. 5l). Ambulatory legs (P2–5) slender, P4 longest, P5 shortest; dactyli P2–5 tapering to point, each bearing rows of downward-pointing sharp bristles, P5 dactylus shortest (Fig. 1d).

Male pleon triangular, margins not indented and lacking setae (Fig. 3d). G1 with long TA (TA/SS 0.66), slim, curving outward, lacking marginal setae, tapering to pointed tip; G2 TA remarkably short (TA/SS 0.13) (Fig. 6j, l); G1 SS, broad in basal, midsection, distal quarter tapering sharply, narrow at junction with G1 TA (Fig. 6j, l). G2 TA extremely short (G2 TA/SS 0.3; Fig. 6k).

*Adult female.* Right and left chelipeds subequal. Fixed, movable fingers of chela interspersed with series of smaller acute teeth along their length. Pleon wide, covering



**Figure 3.** Species of *Potamonemus* from southwestern Cameroon, ventral view **a** largest adult male (CW 29 mm) of *P. mambilorum* from Mount Nlonako (ZMB Crust. 32428) **b** adult male, holotype (CW 28 mm) of *P. mambilorum* from small stream on Mount Manengouba (ZMB Crust. 30326) **c** adult male (CW 31 mm) of *P. man* sp. nov. from Bakossi National Park (ZMB Crust. 30328) **d** adult male, holotype (CW 25 mm) of *P. man* sp. nov. from Man Lake, Mount Manengouba (ZMB Crust. 30320). Scale bars: 16 mm (**a**), 17 mm (**b**), 16 mm (**c**), 17 mm (**d**).

entire sternum, reaching bases of coxae of P2–5; pleon with 6 free pleomeres (A1–6) becoming gradually wider proximally, telson wide, forming near semicircle.

 $\emph{\emph{Size.}}$  Small species, CW in mature individuals ranging from 20.0–30.4 mm.

Colour in life. Dorsal carapace and all ambulatory legs dark brown, chelipeds red. Type locality. Stream flowing into Man Lake, Mount Manengouba, in Manengouba Ecological Reserve, Southwest Region of Cameroon.

**Etymology.** The species is named for Man Lake, one of a pair of small lakes in the caldera at the summit of Mount Manengouba (the other lake being Woman Lake). The species epithet is used as a noun in apposition.

**Habitat.** At the Man Lake locality at the summit of Mount Manengouba the species is found in a small stream flowing into the lake, and it was also collected from a small stream in the Bakossi National Park. Both of these localities are located in rainforest habitat found along the Cameroon Volcanic Line, a 1,600 km long chain of volcanoes that stretches from the islands in the Gulf of Guinea to the mountains of eastern Nigeria and western Cameroon, including Mount Cameroon.

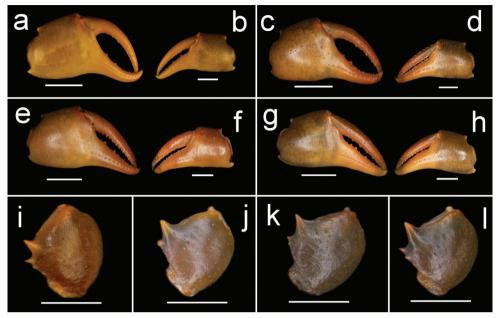
**Remarks.** The new species is assigned to *Potamonemus* because it conforms to the genus diagnosis (Cumberlidge and Clark 1992; Cumberlidge 1993c; Cumberlidge et al. 2019). *Potamonemus man* sp. nov. most closely resembles *P. sachsi* in that the dactylus of the major cheliped of both species is straight rather than highly arched. These two species can be distinguished from each other by the smooth carapace and bran-



**Figure 4.** Species of *Potamonemus* from southwestern Cameroon, frontal view **a** largest adult male (CW 29 mm) of *P. mambilorum* from Mount Nlonako (ZMB Crust. 32428) **b** adult male, holotype (CW 28 mm) of *P. mambilorum* from small stream on Mount Manengouba (ZMB Crust. 30326) **c** adult male (CW 31 mm) of *P. man* sp. nov. from Bakossi National Park (ZMB Crust. 30328) **d** adult male, holotype (CW 25 mm) of *P. man* sp. nov. from Man Lake, Mount Manengouba (ZMB Crust. 30320). Scale bars: 13 mm (**a**), 12 mm (**b**), 14 mm (**c**), 11 mm (**d**).

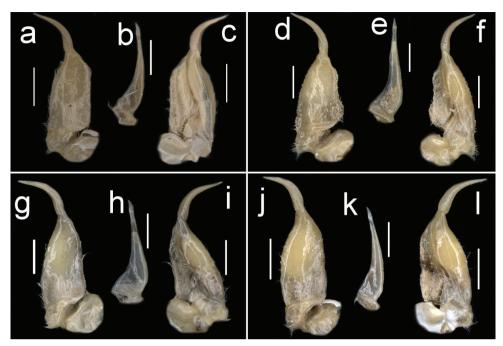
chiostegal sidewalls in *P. man* sp. nov. (Figs 1D, 2D) (vs. patches of short setae along the anterolateral and posterolateral margins of the carapace that continue around to the sidewalls in the subhepatic and pterygostomial regions of the branchiostegite in *P. sachsi* (Cumberlidge et al. 2019: fig. 4c)). The highly arched dactylus of the major cheliped of *P. mambilorum* distinguishes it from both *P. man* sp. nov. and *P. sachsi*. Finally, *P. man* sp. nov. can be distinguished from *P. mambilorum* and *P. sachsi* by the body size of adult specimens: the new species and *P. sachsi* are adult between CW 20–30 mm and CW 23–28 mm, respectively, while *P. mambilorum* is the largest species (adult at CW 29–38 mm).

A phylogenetic tree (Fig. 8), based on 1,848 base pairs representing the combined partial sequences of three mtDNA markers (COI, 16S RNA, and 12S RNA), recovered three species of *Potamonemus* as a single clade with strong BI and ML confidence values (1/100 at this node). The three species of *Potamonemus* (*P. mambilorum*, *P. man* sp. nov., and *P. sachsi*) form an independent lineage within the subfamily Potamonautinae, and all are found in the same geographical area of Cameroon. The uncorrected *p*-distance between *Potamonemus man* sp. nov. and *P. mambilorum* is 2.2% for 12S RNA and 0.6% for 16S RNA, and between *P. man* sp. nov. and *P. sachsi* it is 4.5% for 12S RNA and 4.6% for 16S RNA.



**Figure 5.** Frontal view of the right and left chelae of adult males of species of *Potamonemus* from southwestern Cameroon **a, b** largest adult male (CW 29 mm) of *P. mambilorum* from Mount Nlonako (ZMB Crust. 32428) **c, d** adult male (CW 28 mm) of *P. mambilorum* from small stream on Mount Manengouba (ZMB Crust. 30326) **e, f** largest adult male, holotype (CW 31 mm) of *P. man* sp. nov. from Bakossi National Park (ZMB Crust. 30328) **g, h** adult male, holotype (CW 25 mm) of *P. man* sp. nov. from Man Lake, Mount Manengouba (ZMB Crust. 30320). Dorsal view of the right cheliped carpus of adult males of species of *Potamonemus* **i,** largest adult male (CW 29 mm) of *P. mambilorum* from Mount Nlonako (ZMB Crust. 32428) **j** adult male (CW 28 mm) of *P. mambilorum* from small stream on Mount Manengouba (ZMB Crust. 30326) **k** adult male (CW 31 mm) of *P. man* sp. nov. from Bakossi National Park (ZMB Crust. 30328) **l** adult male, holotype (CW 25 mm) of *P. man* sp. nov. from Man Lake, Mount Manengouba (ZMB Crust. 30320). Scale bars: 5 mm (**a, c, g**), 2.5 mm (**b, d, f, h**), 5 mm (**i, j, k, l**).

Conservation. Potamonemus man sp. nov. is found in an area of great conservation interest. The aquatic habitats of this species in the Mount Manengouba Ecological Reserve and in the Bakossi National Park are both in montane tropical rainforest in the Cameroon highlands, an area with a high biodiversity and a high rate of endemism, including freshwater crabs (Cumberlidge et al. 2019; Mvogo Ndongo et al. 2017a, d, c, 2018, 2019, 2020). In Mount Manengouba Ecological Reserve the small, forested stream near Man Lake where P. man sp. nov. lives also supports a sympatric population of the endangered freshwater crab Louisea balssi (Bott, 1959). Significantly, there are no reports of any species of invertebrates (molluscs, insects, crustaceans) or vertebrates (fish, amphibians, snakes, and birds) from Man Lake itself. This inhospitality to life may be related to the unusual green colour of its waters which may be due to the accumulation of lethal compounds, which may also be a potential danger to humans (see Mvogo Ndongo et al. 2018). Both the Mount Manengouba Ecological Reserve and the Bakossi National Park are under increasing pressure from growing nearby human populations



**Figure 6.** Dorsal view of left G1 (**a, d, g, j**) and ventral view of left G1 (**c, f, i, l**) of adult males of species of *Potamonemus* from southwestern Cameroon. **a, c** largest adult male (CW 29 mm) of *P. mambilorum* from Mount Nlonako (ZMB Crust. 32428) **d, f** adult male (CW 28 mm) of *P. mambilorum* from small stream on Mount Manengouba (ZMB Crust. 30326) **g, i** adult male (CW 31 mm) of *P. man* sp. nov. from Bakossi National Park (ZMB Crust. 30328) **j, l** adult male, holotype (CW 25 mm) of *P. man* sp. nov. from Man Lake, Mount Manengouba (ZMB Crust. 30320). Ventral view of G2 of adult males of species of *Potamonemus* from southwestern Cameroon **b** largest adult male (CW 29 mm) of *P. mambilorum* from Mount Nlonako (ZMB Crust. 32428) **e** adult male (CW 28 mm) of *P. mambilorum* from small stream on Mount Manengouba (ZMB Crust. 30326) **h** adult male (CW 31 mm) of *P. man* sp. nov. from Bakossi National Park (ZMB Crust. 30328) **k** adult male, holotype (CW 25 mm) of *P. man* sp. nov. from Man Lake, Mount Manengouba (ZMB Crust. 30320). Scale bars: 2 mm (**a–k**).

and from the associated clearance of land for agriculture. As a result, despite being found in protected areas, the habitat of *P. man* sp. nov. is increasingly threatened by nearby intensive agricultural practices and forest destruction for firewood collection. In addition, the farmers encroaching on these habitats use agrochemicals and pesticides on their crops, and these pollutants eventually drain into the aquatic systems, potentially poisoning the freshwater communities (Mvogo Ndongo et al. 2018).

# Potamonemus mambilorum Cumberlidge & Clark, 1992

Figures 1b, 2b, 3b, 4b, 5c, d, i, 6d–f, 7b, f

**Material examined.** 6 adult ♂ (CW 29.05 mm, CL 21.17 mm, CH 12.10 mm, FW 8.85 mm; CW 29.56 mm, CL 21.35 mm, CH 12.34 mm, FW 9.12 mm;

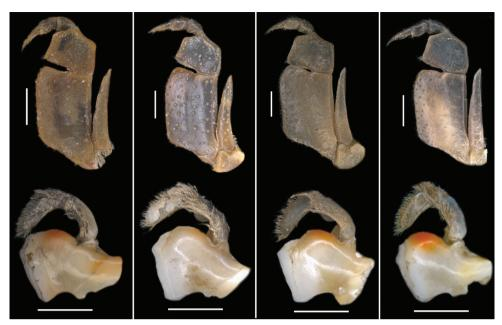
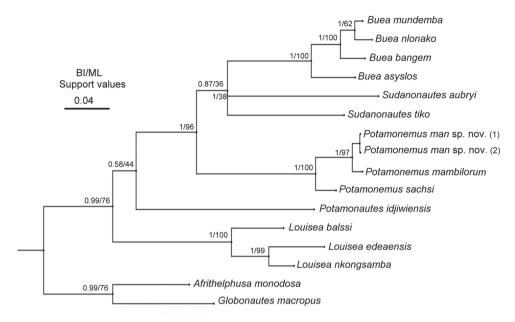


Figure 7. Frontal view of the left third maxilliped of adult males of species of *Potamonemus* from southwestern Cameroon **a** largest adult male (CW 29 mm) of *P. mambilorum* from Mount Nlonako (ZMB Crust. 32428) **b** adult male (CW 28 mm) of *P. mambilorum* from small stream on Mount Manengouba (ZMB Crust. 30326) **c** adult male (CW 31 mm) of *P. man* sp. nov. from Bakossi National Park (ZMB Crust. 30328) **d** adult male, holotype (CW 25 mm) of *P. man* sp. nov. from Man Lake, Mount Manengouba (ZMB Crust. 30320). Frontal view of the left mandible of adult males of species of *Potamonemus* from southwestern Cameroon **e** largest adult male (CW 29 mm) of *P. mambilorum* from Mount Nlonako (ZMB Crust. 32428) **f** adult male (CW 28 mm) of *P. mambilorum* from small stream on Mount Manengouba (ZMB Crust. 30326) **g** adult male (CW 31 mm) of *P. man* sp. nov. from Bakossi National Park (ZMB Crust. 30328) **h** adult male, holotype (CW 25 mm) of *P. man* sp. nov. from Man Lake, Mount Manengouba (ZMB Crust. 30320). Scale bars: 5 mm (**a–d**), 2 mm (**e–h**).

CW 29.16 mm, CL 20.70 mm, CH 12.00 mm, FW 9.12 mm; CW 28.93 mm, CL 20.69 mm, CH 11.85 mm, FW 9.94 mm; CW 26.74 mm, CL 19.62 mm, CH 11.32 mm, FW 9.63 mm; CW 26.74 mm, CL 19.62 mm, CH 11.32 mm, FW 9.63 mm). 2 adult  $\[ \]$  (CW 27.06 mm, CL 19.76 mm, CH 12.45 mm, FW 8.34 mm; CW 26.68 mm, CL 19.06 mm, CH 11.03 mm, FW 7.72 mm); Cameroon, Littoral region, Mount Nlonako Ecological Reserve (4.891820, 9.984830), 900 m a.s.l., 26 May 2018, coll. P.A. Mvogo Ndongo (ZMB Crust. 32428). 1 adult  $\[ \]$  (CW 28.00 mm, CL 19.10 mm, CH 11.37 mm, FW 8.56 mm); 1 adult  $\[ \]$  (CW 28.36 mm, CL 20.00 mm, CH 10.27 mm, FW 7.79 mm; Southwest Region, Mount Manengouba Ecological Reserve, small stream around the mountain (ZMB Crust. 30326) (5.034920, 9.836150), 1,958 m asl, 14 March 2017, coll. P.A. Mvogo Ndongo.

**Remarks.** The distributional range of *P. mambilorum* is extended in this work by the discovery of populations in Mount Nlonako Ecological Reserve in the littoral region of Cameroon. *Potamonemus mambilorum* was previously known from seven localities in



**Figure 8.** Bayesian Inference (BI) tree topology for the freshwater crab taxa from Cameroon included in this study derived from mtDNA sequences corresponding to three loci (partial 16S rRNA, COI, and 12S rRNA genes). Bayesian Inference (BI) and ML statistical values (%) on the nodes indicate bootstrap support and posterior probabilities, respectively.

the forested highlands and lowlands of southwestern Cameroon (extent of occurrence (EOO) 43,291 km²). The conservation status of this species was assessed as Least Concern (Cumberlidge 2008a), but this was before the threats to the freshwater ecosystems of this part of Africa were brought to light. The conservation status of *P. sachsi* was assessed as Vulnerable, B1ab(iii)+2ab(iii), based on its distributional range that includes the Bamenda highlands in southwest Cameroon and the neighboring Obudu plateau in southeast Nigeria, which is continuous with the Bamenda highlands (EOO 24,219 km²) and perceived threats (Cumberlidge 2008b). The areas where *P. mambilorum* and *P. sachsi* occur are now known to be at risk from a number of anthropogenic threats, including deforestation, together with intensive and encroaching agricultural practices and firewood collection, as well as release of pollutants such as agrochemicals potentially affecting the eggs, hatchling-carrying female crabs, and other aquatic organisms.

# Key to the species of Potamonemus Cumberlidge & Clark, 1992

# **Acknowledgements**

We thank the Rufford Small Grant Foundation for funding the fieldwork in the South and Southwestern Regions of Cameroon, and the Museum für Naturkunde, Berlin (ZMB) for funding the first author during a research visit to Germany. We thank Dr. Paul F. Clark (Natural History Museum, London, UK) and Prof. Dr Christoph D. Schubart (University of Regensburg, Germany) for constructive comments in the earlier manuscript. Thanks are also due to the two anonymous reviewers and the Subject Editor for their important comments to improve the manuscript.

#### References

- Cumberlidge N (1987) Notes on the taxonomy of West African gecarcinucids of the genus *Globonautes* (Brachyura, Decapoda). Canadian Journal of Zoology 65: 2210–2215. https://doi.org/10.1139/z87-335
- Cumberlidge N (1989) Redescription of *Sudanonautes orthostylis* Bott, 1955, a freshwater crab from Nigeria, Cameroon and Ghana with notes on its ecology (Decapoda, Potamonautidae). Crustaceana 56: 230–245. https://doi.org/10.1163/156854089X00220
- Cumberlidge N (1993a) Redescription of *Sudanonautes granulatus* (Balss, 1929) (Potamoidea, Potamonautidae) from West Africa. Journal of Crustacean Biology 113: 805–816. https://doi.org/10.2307/1549111
- Cumberlidge N (1993b) Further remarks on the identification of *Sudanonautes orthostylis* (Bott, 1955) with comparisons with other species from Nigeria and Cameroon. Proceedings of the Biological Society of Washington 106: 514–522.
- Cumberlidge N (1993c) Two new species of *Potamonemus* Cumberlidge and Clark, 1992 (Brachyura, Potamoidea, Potamonautidae) from the rain forests of West Africa. Journal of Crustacean Biology 13: 571–584. https://doi.org/10.2307/1548798
- Cumberlidge, N. (1994a) Identification of *Sudanonautes aubryi* (H. Milne-Edwards, 1853) (Brachyura: Potamoidea: Potamonautidae) from West and Central Africa. Zeitschrift für Angewandte Zoologie 80: 225–241
- Cumberlidge N (1994b) *Louisea*, a new genus of freshwater crab (Brachyura: Potamoidea: Potamonautidae) for *Globonautes macropus edeaensis* Bott, 1969 from Cameroon. Proceedings of the Biological Society of Washington 107: 122–131.
- Cumberlidge N (1999) The Freshwater Crabs of West Africa, Family Potamonautidae. Faune et Flore tropicales 35. Institut de Recherche pour le Développement, Paris, 382 pp.
- Cumberlidge N (2008a) *Louisea edeaensis*. The IUCN Red List of Threatened Species 2008: e.T12383A3339062. https://doi.org/10.2305/IUCN.UK.2008.RLTS.T12383A3339062.en
- Cumberlidge N (2008b) *Louisea balssi*. The IUCN Red List of Threatened Species 2008: e.T134759A4009175. https://doi.org/10.2305/IUCN.UK.2008.RLTS. T134759A4009175.en
- Cumberlidge N, Boyko CB (2001) Freshwater crabs (Brachyura: Potamoidea: Potamonautidae) from the rainforests of the Central African Republic. Proceedings of the Biological Society of Washington 3: 406–419.

- Cumberlidge N, Clark PF (1992) A new genus and species of fresh-water crab from Cameroon, West Africa (Crustacea, Brachyura, Potamoidea, Potamonautidae). Bulletin of the British Museum (Natural History) 58: 149–156.
- Cumberlidge N, Mvogo Ndongo PA, Clark PF, Daniels SR (2019) A new genus for the freshwater crab *Potamonemus asylos* Cumberlidge, 1993, (Brachyura: Potamoidea: Potamonautidae) from Cameroon, Central Africa, with a key to the genera of the Potamonautinae. Journal of Natural History 53: 659–676. https://doi.org/10.1080/00222933.2019.1583390
- Daniels SR, Cumberlidge N, Pérez-Losada M, Marijnissen SAE, Crandall KA (2006) Evolution of Afrotropical freshwater crab lineages obscured by morphological convergence. Molecular Phylogenetics and Evolution 40: 227–235. https://doi.org/10.1016/j.ympev.2006.02.022
- Daniels SR, Phiri EE, Klaus S, Albrecht C, Cumberlidge N (2015) Multi-locus phylogeny of the Afrotropical freshwater crab fauna reveals historical drainage connectivity and transoceanic dispersal since the Eocene. Systematic Biology 64: 549–567. https://doi.org/10.1093/sysbio/syv011
- Kusakabe M (2017) Lakes Nyos and Monoun gas disasters (Cameroon) Limnic eruptions caused by excessive accumulation of magmatic CO<sub>2</sub> in crater lakes. Geochemistry, Monograph, Series 1: 1–50. https://doi.org/10.5047/gems.2017.00101.0001
- Mvogo Ndongo PA, von Rintelen T, Cumberlidge N (2019) Taxonomic revision of the endemic Cameroonian freshwater crab genus *Louisea* Cumberlidge, 1994 (Crustacea, Decapoda, Brachyura, Potamonautidae), with descriptions of two new species from Nkongsamba and Yabassi. ZooKeys 881: 135–164. https://doi.org/10.3897/zookeys.881.36744
- Mvogo Ndongo PA, von Rintelen T, Tomedi-Tabi Eyango M, Cumberlidge N (2020) Morphological and molecular analyses reveal three new species of the freshwater crab genus *Buea* Cumberlidge, Mvogo Ndongo, Clark & Daniels, 2019 (Crustacea: Brachyura: Potamonautidae) from a rainforest biodiversity hotspot in Cameroon, Central Africa. Journal of Crustacean Biology 40: 288–300. https://doi.org/10.1093/jcbiol/ruaa019
- Mvogo Ndongo PA, Schubart CD, von Rintelen T, Tamesse JL, Cumberlidge N (2017a) Morphological and molecular evidence for a new species of freshwater crab of the genus *Sudanonautes* Bott, 1955 (Brachyura: Potamoidea: Potamonautidae) from Cameroon, with notes on its ecology. Zootaxa 4242: 161–173. https://doi.org/10.11646/zootaxa.4242.1.8
- Mvogo Ndongo PA, von Rintelen T, Albrecht C, Tamesse JL, Cumberlidge N (2018) Lost species in Cameroon: rediscovery of the endangered freshwater crab, *Louisea balssi* (Bott, 1959) (Brachyura: Potamonautidae), with notes on its ecology and conservation. Zootaxa 4394: 407–416. https://doi.org/10.11646/zootaxa.4394.3.6
- Mvogo Ndongo PA, von Rintelen T, Schubart CD, Albrecht C, Tamesse JL, Cumberlidge N (2017b) New data on the taxonomy, ecology, and conservation of the rediscovered *Louisea edeaensis* (Bott, 1969) (Brachyura: Potamoidea: Potamonautidae), an endangered freshwater crab from Cameroon. Zootaxa 4231: 273–280. https://doi.org/10.11646/zootaxa.4231.2.9
- Mvogo Ndongo PA, Cumberlidge N, Poettinger TS, von Rintelen T, Tamesse JL, Schubart CD (2017c) Molecular evidence for the assignment of the Cameroonian freshwater crab genus Louisea Cumberlidge, 1994, to the Afrotropical subfamily Potamonautinae Bott, 1970 (Crustacea: Potamoidea: Potamonautidae). Zootaxa 4286: 439–444. https://doi.org/10.11646/zootaxa.4286.3.12
- Ng PKL, Guinot D, Davie PJF (2008) Systema Brachyuorum: part I. An annotated checklist of extant Brachyuran crabs of the world. Raffles Bulletin of Zoology Supplement 17: 1–286.