ORIGINAL PAPER

Check for updates

Socioeconomic impacts of Australian redclaw crayfish *Cherax quadricarinatus* in Lake Kariba

Adroit T. Chakandinakira[®] · Takudzwa C. Madzivanzira[®] · Shantel Mashonga · John V. Muzvondiwa · Nobuhle Ndlovu · Josie South[®]

Received: 18 August 2022 / Accepted: 25 April 2023 © The Author(s), under exclusive licence to Springer Nature Switzerland AG 2023

Abstract The rapidly spreading Australian red claw crayfish *Cherax quadricarinatus* in the Zambezi Basin is a cause for concern considering its potential impacts. The assessment of the impacts of *C. quadricarinatus* is critical for the prioritisation of policy and management actions in Africa where literature on impacts of *C. quadricarinatus* is generally scant. We quantified the socioeconomic impacts conferred by *C. quadricarinatus* on artisanal gillnetting fishery in Lake Kariba to validate anecdotal fisher reports regarding crayfish damage to fish catch on static gillnets. From the catch assessments with registered fishers, fish catch composition, catch per unit effort

Supplementary Information The online version contains supplementary material available at https://doi.org/10.1007/s10530-023-03074-8.

A. T. Chakandinakira (⊠) · N. Ndlovu Zimbabwe Parks and Wildlife Management Authority, Lake Kariba Fisheries Research Institute, Kariba, Zimbabwe e-mail: chakandinakirat@gmail.com

T. C. Madzivanzira

Aquatic Ecosystem Research Group, School of Biology and Environmental Sciences, University of Mpumalanga, Nelspruit 1200, South Africa

T. C. Madzivanzira

DSI/NRF Research Chair in Inland Fisheries and Freshwater Ecology, South African Institute for Aquatic Biodiversity (SAIAB), Makhanda 6140, South Africa (CPUE), crayfish entangled on gillnets CPUE, damaged fish CPUE, and damaged areas of the fish were recorded. Basin 2 had significantly higher CPUE with respect to fish catch and crayfish, as well as catch damage, compared to other basins. Damage by crayfish on fish was recorded in all the basins except in Basin 5. There was no correlation between number of crayfish bycatch and fish catch damage. The most frequently affected species was Oreochromis niloticus. On all fish species, eyes, guts and the tail were the frequently damaged parts. Due to C. quadricarinatus damage, fishers are losing 212 tonnes per year which translates to US\$ 512 352.92 in Lake Kariba. Damage losses are particularly high when the total income per household in the region, which is mainly contributed by fishing, is considered. The lack of damage in Basin 5 is likely due to fishers developing adaptive

J. South Centre for Invasion Biology, School of Biology, Faculty of Biological Sciences, University of Leeds, Leeds LS2 9JT, UK

S. Mashonga · J. V. Muzvondiwa Department of Animal and Wildlife Sciences, Faculty Agriculture, Environment and Natural Resource Management, Midlands State University, Gweru, Zimbabwe

new techniques which are less likely to be affected by crayfish. This study is the first in Africa to quantify the socio-economic losses due to crayfish in the field, and the first globally to derive observed costs for *C. quadricarinatus*. Data from this study have huge conservation and management implications, as crayfish threaten food security as well as incur personal losses to fishers via damage-related costs.

KeywordsEconomic cost \cdot Fisheries damage \cdot Invasion impact \cdot Scavenging \cdot Decapoda \cdot Africa

Introduction

Biological invasions are a major anthropogenic stressor as many invasions confer negative impacts on biodiversity (Gallardo et al. 2015; Seebens et al. 2017; Meyerson et al. 2019; Tickner et al. 2020) and human livelihoods (Ellender et al. 2014; Blackburn et al. 2019). Invasions result in new species interactions which confer a variety of negative effects upon indigenous populations such as direct predation (Weis 2011); hybridisation (Zengeya et al. 2015); disease transfer (Prenter et al. 2004) and competition for resources (Raymond et al. 2015). Invasive alien species (IAS) can also have detrimental socioeconomic impacts, affecting ecosystem services that are beneficial for human well-being (Vilà and Hulme 2017). Although, conversely, IAS may give positive socioeconomic benefits to societies who use or value them (Andriantsoa et al. 2020). Nonetheless, the damage caused by IAS and the costs associated with their management to control them can be a significant economic burden and user conflicts may create difficulty and community resistance to management (Hoffmann and Broadhurst 2016; Oficialdegui et al. 2020).

Freshwater crayfish (Crustacea: Decapoda) are among the most successful IAS and have been introduced worldwide, with documented serious negative impacts on resident biodiversity and extortionately high economic costs (Lodge et al. 2012; Madzivanzira et al. 2020; Kouba et al. 2022). Global crayfish introduction pathways are fisheries and aquaculture, the aquarium trade, biological control of disease vectors and for research purposes (Lodge et al. 2012), with wild populations established due to accidental and/or deliberate release (Geiger et al. 2005; Kouba et al. 2014; Lodge et al. 2012; Oficialdegui et al. 2019; Madzivanzira et al. 2020). Negative impacts of invasive crayfish can either be direct (consumptive) or indirect (non-consumptive) and include the loss of ecosystem services such as food provisioning services through a reduction in native species used in subsistence fisheries or of economic value; disruption of community food webs; disease vectoring; and increased costs to agriculture and water management (Lodge et al. 2012; Madzivanzira et al. 2020; Kouba et al. 2022).

Crayfish are phylogenetically novel in continental Africa, and nine species were introduced for socioeconomic purposes (Madzivanzira et al. 2020). Five crayfish species have established populations. Of particular concern is globally invasive Australian red claw crayfish Cherax quadricarinatus (von Martens 1868) which is rapidly spreading across Southern Africa (Madzivanzira et al. 2020, 2021a). Cherax quadricarinatus is native to Northern Australia and south-eastern Papua New Guinea (Riek 1969). In Southern Africa, C. quadricarinatus has established in the Inkomati Basin (South Africa, Swaziland and Mozambique) (Nunes et al. 2017; Madzivanzira et al. 2020), Zambezi Basin (Zambia, Namibia, Zimbabwe, and Mozambique) (Madzivanzira et al. 2020, 2021a). The first documented introduction of C. quadricarinatus into the Zambezi system was in 2001 when this species was introduced from Swaziland to two fish farms in the Zambezi system, one at the eastern end of the Kafue Flats, and the other at Siavonga on the shore of Lake Kariba in Zambia (Madzivanzira et al. 2020). Wild populations of C. quadricarinatus were first reported in the Kafue River in 2001 and in 2002 in Lake Kariba (Douthwaite et al. 2018).

Crayfish have a damaging global invasion history (Lodge et al. 2012; Twardochleb et al. 2013). Observed global damage costs from crayfish invasions is around US \$ 4.2 million, and specific losses to fisheries is around US \$6.6 million a year from a mixture of damage and management costs (Kouba et al. 2022). However, impact assessments need to be context dependent to avoid making erroneous comparisons. In Africa, a few studies have attempted to infer the impact of invasive crayfish species (Jackson et al. 2021b, 2022a, b). Nonetheless, there is very little data evidencing field impact or providing accurate estimates of socioeconomic cost incurred by damage to fisheries. This information is essential to compel policy makers to prioritise their management and prevent further introductions.

In Lake Kariba, similar to other locations (e.g., Kafue River, Weyl et al. 2017; Madzivanzira et al. 2022a), fishers have reported anecdotally how C. quadricarinatus spoils catch through partial consumption by crayfish of fish caught in gillnets. This is of concern as fisheries are an important source of livelihood as a source of protein and income, as well as wider associated value chains for over 200 million Africans livelihoods. The losses associated with C. quadricarinatus damage, therefore, pose the potential for severe and escalating costs if mitigation efforts are not undertaken. The catch losses associated with crayfish spoilage have not been quantified in the field, although Madzivanzira et al. (2022a) attempted to estimate the losses using laboratory experimental data. We therefore quantify observed fishery losses for the first time in Africa, or for C. quadricarinatus globally, using the artisanal gill net fishery in Lake Kariba. Adaptive management and mitigation strategies are further suggested which are applicable to other invaded systems with valuable fisheries.

Materials and methods

Study area

The study was carried out in Lake Kariba, which is the world's largest man-made lake by volume, bordering Zimbabwe and Zambia. The lake has a water volume of 185 km³, a surface area of 5580 km² and a length of 280 km. The lake supports a range of biodiversity and part of it is under the UNESCO Biosphere Reserve (Magadza et al. 2020). Thirty-three fish species have been recorded in Lake Kariba mainly dominated by Cichlids, Cyprinids, Clarids, Characids, Momyrids and Alestids (Zengeya and Marshall 2008). Lake Kariba is divided into five basins namely: Mlibizi (Basin 1), Binga (Basin 2), Sengwa (Basin 3), Bumi (Basin 4) and Sanyati (Basin 5) (Fig. 1). On the Zimbabwean shoreline of Lake Kariba, fishing camps and villages in each basin have designated fishing grounds with 1154 officially registered fishers (Frame Survey 2011). Fishers fish for ≈ 281 days in a year with a week of rest in each month (the "full moon" period) which is an attempt to reduce fishing effort.

Sampling

Data were collected from 23 fishing villages and camps on the Zimbabwean shoreline of Lake Kariba during a 12-day Catch Assessment Survey in the hot dry season (August and September 2019) characterised by maximum temperatures averaging 29.3–33.4 °C (weather-atlas.com). Data were collected from 107 registered fishers at landing sites of 23 fishing camps/villages when they returned from retrieving their gillnets from the lake in the morning (Table 1). The fishers are allowed to have a maximum of 5 cotton/nylon nets measuring 100 m each with mesh sizes of 4 inches and above (per fishing authority guidance in Lake Kariba). These nets are laid in designated fishing zones of the lake. Fishers lay their gillnets at dusk and retrieve them at dawn with an average soak time of 12 h. At the landing site, after the nets were retrieved at dawn, the catches were inspected and assessed for the relevant information for data collection. Fish were identified to species level to assess the catch composition and quantity, fishing effort (number and mesh size of nets), number and weight of crayfish entangled on gillnets, number and weight of both whole and damaged fish, and areas damaged were recorded from the inspection. An informal questionnaire was also administered to the same 107 fishers to get their perspective on the depredation of their gillnet catches. The questionnaire comprised of open ended questions regarding perception of fish spoilage on gill nets and suspected fish catch scavengers.

Data analysis

To standardise the data and to account for fishing effort, we calculated the catch per unit effort (CPUE_{intact}), the spoiled fish CPUE (CPUE_{spoiled}) and the CPUE of entangled crayfish (CPUE_{crayfish}) for each basin according to the formulas below, where effort is defined as 100 m net/night:

CPUE for intact fish
$$(CPUE_{intact}) = \frac{total \ mass \ intact \ fish}{effort}$$
(1)
CPUE for spoiled fish $(CPUE_{spoiled}) = \frac{total \ mass \ spoiled \ fish}{effort}$
(2)

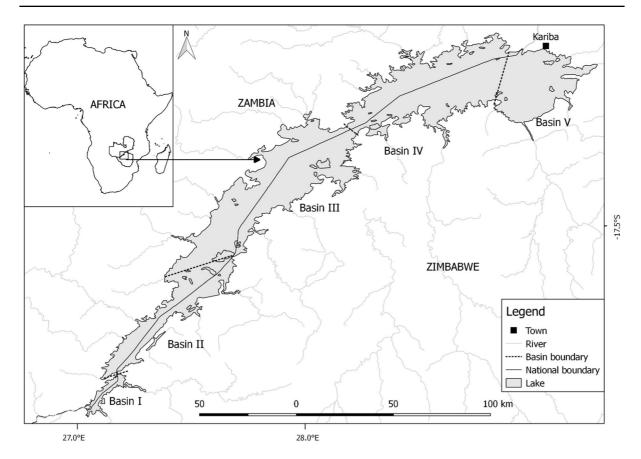


Fig. 1 Map of Lake Kariba showing the hydrological basins sampled

 Table 1
 Distribution of sampled landing sites across the 5

 basins in Lake Kariba
 5

Basin	Fishing camp/village (lan sites)	ding Number of fishers
5	3	17
4	7	30
3	5	24
2	7	30
1	1	6
Total	23	107

*Each fishing camp/village has a landing site

CPUE for crayfish
$$(CPUE_{crayfish}) = \frac{total number of crayfish}{effort}$$
(3)

Both CPUE by number and mass were calculated for all three metrics, although only CPUE by number was used in statistical analyses as maximum mass varies between fish species. CPUE by mass

🖄 Springer

is included (S1) due to crayfish consumption rates varying by mass and fisheries commodities being sold by mass therefore $\text{CPUE}_{\text{spoiled}}$ by mass is needed for loss calculations (Madzivanzira et al. 2022b).

A Generalised Linear Model (GLM) with a quasipoisson error distribution to account for overdispersion in the model was used to determine whether there were basin level differences in $CPUE_{crayfish.}$ Factor differences were explored post-hoc using the package "emmeans" (Lenth 2020).

To assess whether there were basin level differences in $CPUE_{spoiled}$, while accounting for overall fish catch (i.e. $CPUE_{intact}$) we calculated the ratio of $CPUE_{spoiled}$: $CPUE_{intact}$ and arcsine square root transformed the ratio. The transformed ratio was used as the response variable in a GLM with a poisson error distribution after checking qq-plots for residual distribution and overdispersion.

To determine whether the number of crayfish caught as bycatch in the nets was related to the

number of fish damaged, Kendall's rank correlation was performed on the arcsine square root transformed ratio and CPUE_{crayfish} to account for non-normality of data. The purpose of this was to identify whether there was proportional retention of crayfish bycatch to fish damage, which could be used as a proxy for abundance measures in the future as the standard methodology for crayfish trapping in southern Africa is generally used by practitioners rather than fishers.

To calculate the maximum monetary loss that fishers incur due to crayfish damage, the following equations were used:

Table 2	CPUE by	number	by	basin
---------	---------	--------	----	-------

Basin	CPUEcrayfish	CPUEspoiled	CPUEintact
1	0.75 ± 0.29	0.12 ± 0.25	3.12±2.5
2	17.34 ± 18.42	0.5 ± 0.49	8.32 ± 7.95
3	1.96 ± 1.6	0.16 ± 0.09	2.74 ± 2.78
4	0.06 ± 0.18	0.09 ± 0.19	1.27 ± 1.47
5	0.25 ± 0.58	0.0 ± 0.0	2.88 ± 2.88

subrufa) (0.9%), and 2.8% of the fishers did not experience catch damages. Fishers determined catch

Monetary loss per day = $CPUEspoiled(kg) * maximum effort * price of fish per kg$	(4)
Monetary loss per year = Monetary loss per day \cdot 281 fishing days	(5)

where the maximum effort is 500 m per night, the average price of all fish landed into Kariba ports is US \$2.50 and the number of registered fishers in 2021 was 1154.

Results

Overall, there was a 16,800 m of gillnet analysed, equating to a fishing effort of 8, 20, 60, 29 and 50 (100 m per net per night), in Basins 1–5 respectively.

Crayfish presence

Cherax quadricarinatus were present in all the basins sampled. There was a significant effect of Basin on CPUE_{crayfish} ($\chi^2 = 68.82, df = 4, p < 0.001$), where Basin 2 had a higher CPUE_{crayfish} than Basin 3 (p < 0.01) and Basin 5 (p < 0.05) (Table 2; Fig. 2).

Crayfish damage

From the questionnaire, fishers claimed the primary species scavenging their catch were Nile crocodiles (*Crocodylus niloticus*) (51.4%), redclaw crayfish (44.9%), African helmeted turtle (*Pelomedusa*) damage by crayfish by presence on the net, stereotypical visible slicing wounds on the fish, and the fish rotting quickly. The fishers also reported that, damage as a result from crocodile scavenging usually results in large holes and damage to the nets, as well as loss of substantial parts of the fish.

Damage by crayfish on fish was recorded in all the basins except in Basin 5, however, there was no effect of basin on ratio of spoiled: intact fish CPUE $(\chi^2 = 0.52, df = 4, p = 0.97)$ (Table 3; Fig. 3). There was a significant weak relationship between ratio of spoiled:intact fish CPUE and CPUE_{crayfish} (z=3.59, R=0.45, p<0.001; Fig. 4). In one instance there were typical crayfish damage marks recorded on *Hydrocynus vitattus* but no crayfish were caught in the net, indicating that crayfish are not readily retained by the gillnets mesh size.

The highest percentage catch loss was recorded in Basin 2 (20% of catch), Basin 1 experienced 13% catch loss from crayfish, and Basin 3 and 4 had less than 15% loss (Table 3). Damage marks were detected on 43 individual fish, species damaged include: Oreochromis niloticus (45%), Clarias gariepinus (10%), Mormyrus longirostris (15%), Synodontis zambezensis (20%), Coptodon rendalii (5%) and H. vitattus (5%). In all fish species, the eyes, guts and the tail were all frequently damaged.

(6)

Fig. 2 Linear predictions (indicating level of predicted differences using estimated marginal means) of CPUE_{crayfish} in each Basin of Lake Kariba from a GLM with quasi-poisson error distributions

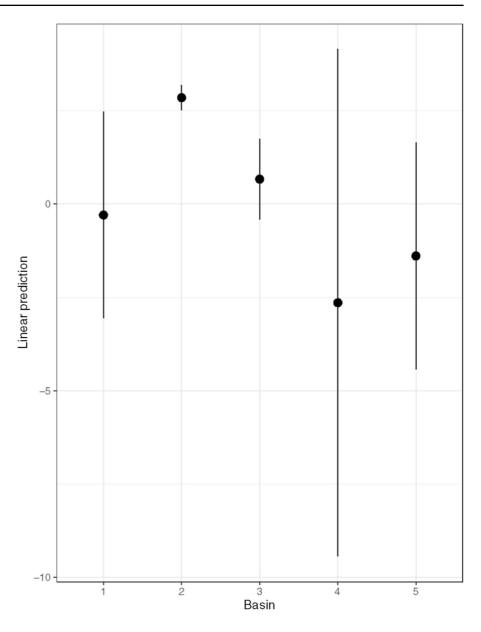


 Table 3 CPUE of intact and spoiled fish in and monetary value (in US \$) per night in Lake Kariba

Basin	CPUE _{intact} (kg/100 m net)	CPUE _{spoiled} (kg/100 m net)	% loss	Monetary value of loss per 100 m (\$)
1	1.26	0.19	13.34	0.48
2	9.04	2.25	19.97	5.63
3	2.75	0.45	14.16	1.13
4	2.21	0.25	10.04	0.63
5	1.05	0.00	0.00	0.00

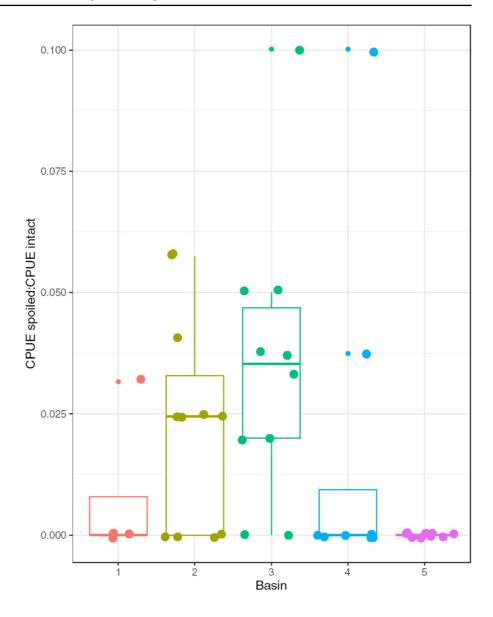
Deringer

Economic losses

The highest damage was recorded in Basin 2, where an average CPUE of 2.3 kg/100 m of fish are being lost per day per fisher due to crayfish damage. The loss due to crayfish spoilage in Lake Kariba is 0.63 kg/fisher/day (Table 4). When all losses are combined, 212 tonnes are lost annually which translates to \approx US\$ 512 352.92 (Table 4).

Content courtesy of Springer Nature, terms of use apply. Rights reserved.

Fig. 3 Arcsine square root transformed ratio of CPUE_{spoiled}: CPUEintact of fish catch in gillnets in each Basin of Lake Kariba. CPUE_{spoiled} indicates that fish have scavenging damage from crayfish. Points indicate raw data, lower and upper limits indicate 25-75% quantiles and line indicates median. Smaller points indicate outliers

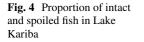


Discussion

Socioeconomic impacts of IAS provide crucial insights for efficient management and policy, yet reliable syntheses are still lacking (Diagne et al. 2021). Socioeconomic impacts of IAS are also more easily perceived and more likely to be addressed by stakeholders than ecological losses. Here, we provide the first observed economic cost assessment of *C. quadricarinatus* globally and the first observed cost assessment for crayfish in Africa. The catch assessment survey conducted in the small-scale artisanal gillnet fishery of Lake Kariba identified high observed

fisheries damage costs due to *C. quadricarinatus*. We demonstrate the presence of *C. quadricarinatus* in all the sampled basins, indicating that the invader is still well established, 19 years after its introduction (Madzivanzira et al. 2020). High costs are seen, not as a result of high damage rates, but due to the discarding of whole fish as they are considered culturally to be contaminated. The establishment of *C. quadricarinatus* throughout the Zambezi Basin may pose a major threat to livelihoods in the Zambezi Basin relying on fisheries.

Within the present study, we have validated anecdotal reports of fisheries damage by *C*.



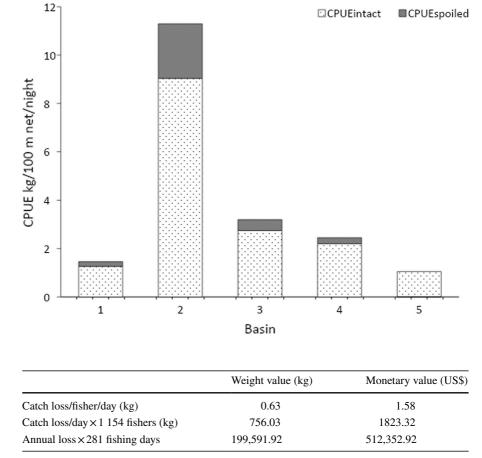


Table 4Monetary lossesincurred by fishers due tocrayfish damage in LakeKariba, Zimbabwe

quadricarinatus in gillnet fisheries. Similar complains of spoilage of fish on gillnets and the damage caused to gillnets when pulling the crayfish off the gillnets have been reported (Lowery and Mendes 1977). The crayfish are attracted to any fish caught in the net and partially consume the catch, while simultaneously spoiling the value of the catch (Weyl et al. 2017; Madzivanzira et al. 2022b). Crayfish have been proved by an experimental study by Madzivanzira et al. (2022b), to be fish catch scavengers and images of the damage are provided. The proportion of spoiled to intact fish did not change with basin, suggesting that despite differences in overall fish catch CPUE there is a similar extent of damage expected if there are fish caught in the nets. As crayfish are opportunistic generalists scavenging is common and can substantially mediate phosphorous recycling rates by sequestering carcass nutrients (Boros et al. 2020). The extent of impact on catch was weakly related to the abundance of crayfish entangled in the net.

(Mhlanga et al. 2020; Madzivanzira et al. 2021a,c; Madzivanzira et al. 2023). We caution that the relationship between crayfish bycatch and fish damage is not truly informative without also performing standard methods for estimating abundance (See Madzivanzira et al. 2021c). Low total numbers of crayfish scavenging are reflected in Lake Kariba, where stable isotope analysis indicated a prevalence of fish in up to 12% of medium sized crayfish (30-59 mm carapace length) diets (Marufu et al. 2018). Similar to laboratory studies, the eyes, stomach and tail were frequently damaged which suggests opportunistic damage to accessible parts of the fish (Madzivanzira et al. 2022b). In the Lake Kariba fishery, and indeed others in the Upper Zambezi (e.g. Barotse floodplain), aesthetic damage to catch often translates to economic loss regardless of extent. When crayfish causes a percentage of the catch to be unmarketable, targets are

Retention of crayfish in the gillnets is not quantified

but compared to trapping methods it is extremely low

not met and the impacts cascade through the value chain (Madzivanzira et al. 2022b). If crayfish bycatch in the nets was considerable it could be recommended to create a supplemental market to offset this. However, as bycatch is low, we recommend instead the use of misdirection traps to simultaneously catch crayfish for bycatch, reduce damage to fish catch, and suppress population (Madzivanzira et al. 2022b).

Fisheries in Lake Kariba contribute to livelihoods through both local sale and the international export market. However, any fish damaged by crayfish are not marketable and, in most cases, will not be consumed even by the fishers. The most damage impacted fish species by C. quadricarinatus was O. niloticus which is likely due to the species higher relative abundance in the lake among other cichlids, as well as the type of gears (e.g. large mesh gillnets) that are used by fishers (which targets mostly tilapia species). This, therefore, does not necessarily mean that C. quadricarinatus highly preferred O. niloticus to other fish species. Oreochromis niloticus makes up to 80% of the catch in Lake Kariba (excluding kap-(https://www.fao.org/fi/oldsite/FCP/en/ZWE/ enta) profile.htm). Despite O. niloticus being an introduced species in Lake Kariba, the species contributes significantly to the fishery of Lake Kariba as well as other aquatic systems in southern Africa (Ellender et al. 2014; Madzivanzira et al. 2022a). Oreochromis niloticus from Lake Kariba is sold locally in Zimbabwe and exported as frozen whole fish or fillets to the European market mainly supermarket chains across northern Europe and Spain and in the southern Africa (https://www.fao.org/fishery/en/facp/zwe). region Therefore, the damage caused by C. quadricarinatus is a cause for concern across multiple scales as it threatens both local food security as well as the broader economy as damaged fish cannot be sold at the international scale.

The fishery impacts from *C. quadricarinatus* are a food security concern as riparian communities in Lake Kariba, as well as the entire African continent (associated with high levels of poverty) highly rely on fish for protein. The potential losses in catch and income as recorded and calculated for Lake Kariba could be more than half a million US\$ per year due to spoilage by *C. quadricarinatus*. From this annual loss, each fisher is likely to be losing \approx US\$ 50 per month. This amount lost is significant, considering that the total income per household in Kariba fishing camps ranges between US\$ 140 - 233 per month (Magqina et al. 2020). Despite the catch assessment being the most comprehensive to date, some uncertainties remain in the dataset. For example, not all of the 957 registered fishers fish every day of the 281 fishing days (over estimation) and poaching by unregistered fishers during the full moon period is highly likely (under estimation). The potential overall loss in catch and income shown in this study could be less in the winter season and greater in the summer season as impacts of crayfish increase with temperature (Madzivanzira et al. 2021b, 2022a). This is because of the effects of temperature on crayfish physiology (Uiterwaal and DeLong 2020; Madzivanzira et al. 2021b, 2022a), as well as the effects of season on water levels. Water levels in Lake Kariba decline during the summer season before significant rains (September-December) which could increase the rate of crayfish/caught fish encounters, and this drives the additive impact during this season. A combination of these factors which are both driven by summer temperatures could act in tandem thereby further causing devastating socioeconomic impacts. As crayfish entangle themselves on the gillnets, they reduce their efficiency and result in low fish catches (Weyl et al. 2017). The gillnets are also damaged when crayfish are removed from the gillnets. Fishers must then increase their fishing effort to compensate for the lost catch, and in some cases, they resort to the use of illegal methods such as fish driving, as well as using illegal gears (pers obs ATC, TCM).

Economic aspects are critical in this context, especially regarding the limited economic capacity of most African countries to counteract invasions. Indeed, information on the economic impacts of biological invasions is important at several levels, especially for increasing societal awareness of the substantial losses caused by invasions (Diagne et al., 2020). It was therefore vital to calculate the losses associated with C. quadricarinatus invasions in the field, as socioeconomic impacts are more easily perceived and more likely to be addressed by stakeholders to avoid further escalating cost (Cuthbert et al. 2022). While various studies have demonstrated how virtually impossible it is to eradicate crayfish once they have established owing to the interconnected nature of aquatic environments and at times human-mediated movement (Madzivanzira et al. 2021a; Barkhuizen et al. 2022), the irreversible socioeconomic impacts are likely to persist and worsen (Kerby et al. 2005), especially considering the low level of conservation management resources in many African countries.

Adaptive measures may be a useful tool in socially combatting the economic loss from crayfish. Fishers might need to redesign their fishing techniques in order to reduce the associated losses. Fishers in some basins of Lake Kariba where C. quadricarinatus impacts were low stated that they were setting their nets in such a way that the bottom parts of the nets do not touch the bottom of the lake making the nets inaccessible to C. quadricarinatus (ATC pers obs.). This technique was likely responsible for the lack of crayfish incurred losses in Basin 5 (Sanyati) and may be attributed to the fact that the Sanyati Basin was the initial introduction site (Madzivanzira et al. 2020) and therefore social adaptation is more likely with longer invasion time. Setting nets when the weather is bad should be avoided by all means as this will increase the soak time of nets, increasing the exposure time of caught fish to C. quadricarinatus spoilage since the fishers will not be able to retrieve the nets during the bad weather. As crayfish damage is related to crayfish abundance, methods of population suppression should be developed to keep abundances low (Manfrin et al. 2019; Madzivanzira et al. 2022b).

Mitigation of invasion impacts is essential as the food security and livelihoods in invaded regions is being affected, which further strains the attainment of Sustainable Development Goal 1 (No Poverty), 2 (Zero Hunger) and Decent Work and Economic Growth (SDG 8);see https://www.un.org/sustainabl edevelopment/. This is especially concerning in southern Africa where there are high levels of poverty and little cohesive transboundary policy despite multiple shared watersheds. Crayfish invasions have clear capacity to cause damage across many sectors and need to be prioritised with respect to research, policy and community engagement to limit further spread.

Acknowledgements We acknowledge the logistical support provided by the Lake Kariba Fisheries Research Institute under the Zimbabwe Parks and Wildlife Management Authority (ZPWMA). TCM and JS acknowledge funding from the National Research Foundation (NRF)—South African Research Chairs Initiative of the Department of Science and Innovation (DSI). TCM acknowledges funding from The Rufford Foundation (Grant No. 32702-1). This research was authorized by the ZPWMA. Any opinion, finding and conclusion or recommendation expressed in this material is that of the authors. The ZPWMA and Rufford Foundation do not accept any liability in this regard. We also thank Dr Anna Riach for statistical advice.

Author contributions All authors conceived the study. ATC, SM and NN conducted the fieldwork. ATC, TCM, SM, JVM and JS analysed the data. ATC led writing of the manuscript and all authors contributed critically to the drafts and gave final approval for publication.

Data availability The datasets generated during and/or analysed during the current study are available from the corresponding author on reasonable request.

Declarations

Conflict of interest The authors declare that there are no conflict of interest.

References

- Andriantsoa R, Jones JP, Achimescu V, Randrianarison H, Raselimanana M, Andriatsitohaina M, Rasamy J, Lyko F (2020) Perceived socio-economic impacts of the marbled crayfish invasion in Madagascar. PLOS ONE 15(4):e0231773
- Barkhuizen LM, Madzivanzira TC, South J (2022) Population ecology of a wild population of red swamp crayfish *Procambarus clarkii* (Girard, 1852) in the Free State Province, South Africa and implications for eradication efforts. BioInvasions Rec. https://doi.org/10.3391/bir.2022.11.1. 18
- Blackburn TM, Bellard C, Ricciardi A (2019) Alien versus native species as drivers of recent extinctions. Front Ecol Environ 17:203–207. https://doi.org/10.1002/fee.2020
- Boros G, Czeglédi I, Erős T, Preiszner B (2020) Scavengerdriven fish carcass decomposition and phosphorus recycling: Laboratory experiments with freshwater fish and crayfish. Freshw Biol 65(10):1740–1751. https://doi.org/ 10.1111/fwb.13576
- Cuthbert RN, Diagne C, Hudgins EJ, Turbelin A, Ahmed DA, Albert C, Bodey TW, Briski E, Essl F, Haubrock PJ, Gozlan RE, Kirichenko N, Kourantidou M, Kramer AM, Courchamp F (2022) Biological invasion costs reveal insufficient proactive management worldwide. Sci Total Environ 819:153404. https://doi.org/10.1016/j.scitotenv. 2022.153404
- Diagne C, Turbelin AJ, Moodley D, Novoa A, Leroy B, Angulo E, Adamjy T, Dia CAKM, Taheri A, Tambo J, Dobigny G, Courchamp F (2021) The economic costs of biological invasions in Africa: A growing but neglected threat?
 In: Zenni RD, McDermott S, García-Berthou E, Essl F (eds) The economic costs of biological invasions around the world, vol 67. NeoBiota, pp 11–51. https://doi.org/10. 3897/neobiota.67.59132
- Douthwaite RJ, Jones EW, Tyser AB, Vrdoljak SM (2018) The introduction, spread and ecology of redclaw crayfish *Cherax quadricarinatus* in the Zambezi catchment. Afr J

Aquat Sci 43:353–366. https://doi.org/10.2989/16085914. 2018.1517080

- Ellender BR, Woodford DJ, Weyl OLF, Cowx IG (2014) Managing conflicts arising from fisheries enhancements based on non-native fishes in southern Africa. J Fish Biol 85(6):1890–1906. https://doi.org/10.1111/jfb.12512
- Food and Agricultire Organisation. (2011) Zimbabwe lake kariba fisheries frame survey report
- Gallardo B, Clavero M, Sánchez MI, Vilà M (2015) Global ecological impacts of invasive species in aquatic ecosystems. Glob Change Biol 22(1):151–163. https://doi.org/ 10.1111/gcb.13004
- Geiger W, Alcorlo P, Baltanás A, Montes C (2005) Impact of an introduced crustacean on the trophic webs of Mediterranean wetlands. Biol Invasions 7(1):49–73. https://doi. org/10.1007/s10530-004-9635-8
- Hoffmann BD, Broadhurst LM (2016) The economic cost of managing invasive species in Australia. NeoBiota 31:1– 18. https://doi.org/10.3897/neobiota.31.6960
- Jackson MC, Gryy J, Miller K, Britton JR, Donohue I (2016) Dietary niche constriction when invaders meet natives: evidence from freshwater decapods. J Anim Ecol 85(4):1098–1107. https://doi.org/10.1111/1365-2656. 12533
- Kerby JL, Riley SP, Kats LB, Wilson P (2005) Barriers and flow as limiting factors in the spread of an invasive crayfish (*Procambarus clarkii*) in southern California streams. Biol Cons 126(3):402–409
- Kouba A, Petrusek A, Kozák P (2014) Continental-wide distribution of crayfish species in Europe: update and maps. Knowl Manag Aquat Ecosyst 413:05. https://doi.org/10. 1051/KMAE/2014007
- Kouba A, Oficialdegui FJ, Cuthbert RN, Kourantidou M, South J, Tricarico E, Gozlan RE, Courchamp F, Haubrock PJ (2022) Identifying economic costs and knowledge gaps of invasive aquatic crustaceans. Sci. Total Environ 813:152325. https://doi.org/10.1016/j.scitotenv.2021. 152325
- Lenth R (2020) emmeans: Estimated marginal means, aka Least-Squares Means. R package version 1.4.6. https:// CRAN.R-project.org/package=emmeans
- Lodge DM, Deines A, Gherardi F, Yeo DCJ, Arcella T, Baldridge AK, Barnes MA, Chadderton WL, Feder JL, Gantz CA, Howard GW, Jerde CL, Peters BW, Peters JA, Sargent LW, Turner CR, Wittmann ME, Zeng Y (2012) Global introductions of crayfishes: evaluating the impact of species invasions on ecosystem services. Annu Rev Ecol Evol Syst 43:449–472. https://doi.org/10.1146/annur ev-ecolsys-111511-103919
- Lowery RS, Mendes AJ (1977) Procambarus clarkii in Lake Naivasha, Kenya, and its effects on established and potential fisheries. Aquaculture 11(2):111–121
- Madzivanzira TC, South J, Wood LE, Nunes AL, Weyl OLF (2020) A review of freshwater crayfish introductions in Africa. Rev Fish Sci Aquac 29:218–241. https://doi.org/ 10.1080/23308249.2020.1802405
- Madzivanzira TC, South J, Ellender BR, Chalmers R, Chisule G, Coppinger CR, Khaebeb FH, Jacobs FJ, Chomba M, Musando B, Mwale C, Nhiwatiwa T, Rennie CL, Richardson N, Weyl OLF (2021) Distribution and establishment of the alien Australian redclaw crayfish, *Cherax*

quadricarinatus, in the Zambezi Basin. Aquat. Conserv. Mar. Freshw. Ecosyst. 31:3156–3168. https://doi.org/10. 1002/aqc.3703

- Madzivanzira TC, South J, Nhiwatiwa T, Weyl OLF (2021) Standardisation of alien invasive Australian redclaw crayfish *Cherax quadricarinatus* sampling gear in Africa. Water SA 47:380–384. https://doi.org/10.17159/wsa/ 2021.v47.i3.11866
- Madzivanzira TC, South J, Weyl OLF (2021b) Invasive crayfish outperform Potamonautid crabs at higher temperatures. Freshw Biol 66:978–991. https://doi.org/10.1111/ FWB.13691
- Madzivanzira TC, Weyl OLF, South J (2022a) Ecological and potential socioeconomic impacts of two globally-invasive crayfish. NeoBiota 72:25–43. https://doi.org/10.3897/ neobiota.72.71868
- Madzivanzira TC, Chakandinakira AT, Mungenge CP, O'Brien G, Dalu T, South J (2022b) Get it before it gets to my catch: misdirection traps to mitigate against socioeconomic impacts associated with crayfish invasion. Manag Biol Invasions
- Madzivanzira TC, Chakandinakira AT, Mungenge CP, O'Brien G, Dalu T, South J (2023) Get it before it gets to my catch: misdirection traps to mitigate against socioeconomic impacts associated with crayfish invasion. Management of Biological Invasions, 14
- Magadza CHD, Madzivanzira TC, Chifamba PC (2020) Decline of zooplankton food resources of *Limnothrissa miodon* fishery in Lake Kariba: global warming induced ecosystem disruption by *Cylindrospermopsis raciborskii*. Lakes Reserv 25:117–132. https://doi.org/10.1111/lre. 12318
- Magqina T, Nhiwatiwa T, Dalu MTB, Mhlanga L, Dalu T (2020) Challenges and possible impacts of artisanal and recreational fisheries on tigerfish *Hydrocynus vittatus* Castelnau 1861 populations in Lake Kariba, Zimbabwe. Sci Afr 10:e00613. https://doi.org/10.1016/j.sciaf.2020. e00613
- Manfrin C, Souty-Grosset C, Anastácio PM, Reynolds J, Giulianini PG (2019) Detection and control of invasive freshwater crayfish: from traditional to innovative methods. Diversity 11(1):5
- Marufu LT, Dalu T, Phiri C, Barson M, Simango R, Utete B, Nhiwatiwa T (2018) The diet of an invasive crayfish, *Cherax quadricarinatus* (Von Martens, 1868), in Lake Kariba, inferred using stomach content and stable isotope analyses. https://doi.org/10.3391/bir.2018.7.2.03
- Meyerson LA, Simberloff D, Boardman L, Lockwood JL (2019) Toward "Rules" for studying biological invasions. Bull Ecol Soc Am 100(4):e01607
- Mhlanga L, Marufu L, Mupandawana G, Nhiwatiwa T (2020) An examination of the effectiveness of traps and baits as a possible means of harvesting crayfish, *Cherax quadricarinatus* in Sanyati Basin, Lake Kariba, Zimbabwe. Water SA 46(4):675–678. https://doi.org/10.17159/wsa/2020. v46.i4.9083
- Nunes AL, Zengeya TA, Measey GJ, Weyl OLF (2017) Freshwater crayfish invasions in South Africa: past, present and potential future. African Journal of Aquatic Science 42(4):309–323

- Oficialdegui FJ, Delibes Mateos M, Green AJ, Sánchez MI, Boyero L, Clavero M (2020) Rigid laws and invasive species management
- Oficialdegui FJ, Clavero M, Sánchez MI, Green AJ, Boyero L, Michot TC, Klose K, Kawai T, Lejeusne C (2019) Unravelling the global invasion routes of a worldwide invader, the red swamp crayfish (*Procambarus clarkii*). Freshw Biol 64(8):1382–1400. https://doi.org/10.1111/fwb.13312
- Prenter J, MacNeil C, Dick JTA, Dunn AM (2004) Roles of parasites in animal invasions. Trends Ecol Evol 19(7):385–390. https://doi.org/10.1016/j.tree.2004.05.002
- Raymond WW, Albins MA, Pusack TJ (2015) Competitive interactions for shelter between invasive Pacific red lionfish and native Nassau grouper. Environ Biol Fish 98:57– 65. https://doi.org/10.1007/s10641-014-0236-9
- Riek EF (1969) The Australian freshwater crayfish (Crustacea: Decapoda: Parastacidae), with descriptions of a new species. Australian Journal of Zoology, 17(5):855–918
- Seebens H, Blackburn TM, Dyer EE, Genovesi P, Hulme PE, Jeschke JM, Pagad S, Pyšek P, Winter M, Arianoutsou M, Bacher S, Blasius B, Brundu G, Capinha C, Celesti-Grapow L, Dawson W, Dullinger S, Fuentes N, Jäger H, Kartesz J, Kenis M, Kreft H, Kühn I, Lenzner B, Liebhold A, Mosena A, Moser D, Nishino M, Pearman D, Pergl J, Rabitsch W, Rojas-Sandoval J, Roques A, Rorke S, Rossinelli S, Roy HE, Scalera R, Schindler S, Štajerová K, Tokarska-Guzik B, van Kleunen M, Walker K, Weigelt P, Yamanaka T, Essl F (2017) No saturation in the accumulation of alien species worldwide. Nat Commun 8:1–9. https://doi.org/10.1038/ncomms14435
- South J, McCard M, Khosa D, Mofu L, Madzivanzira TC, Dick JTA, Weyl OLF (2019) The effect of prey identity and substrate type on the functional response of a globally invasive crayfish. NeoBiota 52:9–24. https://doi.org/ 10.3897/neobiota.52.39245
- South J, Madzivanzira TC, Tshali N, Measey J, Weyl OLF (2020) In a pinch: mechanisms behind potential biotic resistance toward two invasive crayfish by native African freshwater crabs. Front Ecol Evol 8:72. https://doi.org/10. 3389/fevo.2020.00072
- Tickner D, Opperman JJ, Abell R, Acreman M, Arthington AH, Bunn SE, Cooke SJ, Dalton J, Darwall W, Edwards G, Harrison I, Hughes K, Jones T, Leclère D, Lynch AJ, Leonard P, McClain ME, Muruven D, Olden JD, Ormerod SJ, Robinson J, Tharme RE, Thieme M, Tockner K,

Wright M, Young L (2020) Bending the curve of global freshwater biodiversity loss: an emergency recovery plan. Bioscience 70(4):330–342. https://doi.org/10.1093/biosci/biaa002

- Twardochleb LA, Olden JD, Larson ER (2013) A global metaanalysis of the ecological impacts of nonnative crayfish. Freshw Sci 32(4):1367–1382. https://doi.org/10.1899/ 12-203.1
- Uiterwaal SF, DeLong JP (2020) Functional responses are maximized at intermediate temperatures. Ecology 101(4):e02975. https://doi.org/10.1002/ecy.2975
- Vilà M, Hulme PE (eds) (2017) Impact of biological invasions on ecosystem services. Springer International, Cham, pp 1–359. https://doi.org/10.1007/978-3-319-45121-3
- Weis J (2011) Invasion and predation in aquatic ecosystems. Curr Zool 57(5):613–624. https://doi.org/10.1093/czoolo/ 57.5.613
- Weyl OLF, Nunes AL, Ellender BR, Weyl PSR, Chilala AC, Jacobs FG, Murray-Hudson M, Douthwaite RJ (2017) Why suggesting Australian redclaw crayfish *Cherax quadricarinatus* as biological control agents for snails is a bad idea. Afr J Aquat Sci 42(4):325–327. https://doi.org/10. 2989/16085914.2017.1414685
- Zengeya TA, Marshall BE (2008) The inshore fish community of Lake Kariba half a century after its creation: What happened to the Upper Zambezi species invasion? Afr J Aquat Sci 33(1):99–102. https://doi.org/10.2989/AJAS. 2007.33.1.12.396
- Zengeya TA, Booth AJ, Chimimba CT (2015) Broad niche overlap between invasive Nile tilapia Oreochromis niloticus and indigenous congenerics in southern Africa: Should we be concerned? Entropy 17:4959–4973. https:// doi.org/10.3390/e17074959

Publisher's Note Springer Nature remains neutral with regard to jurisdictional claims in published maps and institutional affiliations.

Springer Nature or its licensor (e.g. a society or other partner) holds exclusive rights to this article under a publishing agreement with the author(s) or other rightsholder(s); author self-archiving of the accepted manuscript version of this article is solely governed by the terms of such publishing agreement and applicable law.

Terms and Conditions

Springer Nature journal content, brought to you courtesy of Springer Nature Customer Service Center GmbH ("Springer Nature"). Springer Nature supports a reasonable amount of sharing of research papers by authors, subscribers and authorised users ("Users"), for small-scale personal, non-commercial use provided that all copyright, trade and service marks and other proprietary notices are maintained. By accessing, sharing, receiving or otherwise using the Springer Nature journal content you agree to these terms of use ("Terms"). For these purposes, Springer Nature considers academic use (by researchers and students) to be non-commercial.

These Terms are supplementary and will apply in addition to any applicable website terms and conditions, a relevant site licence or a personal subscription. These Terms will prevail over any conflict or ambiguity with regards to the relevant terms, a site licence or a personal subscription (to the extent of the conflict or ambiguity only). For Creative Commons-licensed articles, the terms of the Creative Commons license used will apply.

We collect and use personal data to provide access to the Springer Nature journal content. We may also use these personal data internally within ResearchGate and Springer Nature and as agreed share it, in an anonymised way, for purposes of tracking, analysis and reporting. We will not otherwise disclose your personal data outside the ResearchGate or the Springer Nature group of companies unless we have your permission as detailed in the Privacy Policy.

While Users may use the Springer Nature journal content for small scale, personal non-commercial use, it is important to note that Users may not:

- 1. use such content for the purpose of providing other users with access on a regular or large scale basis or as a means to circumvent access control;
- 2. use such content where to do so would be considered a criminal or statutory offence in any jurisdiction, or gives rise to civil liability, or is otherwise unlawful;
- 3. falsely or misleadingly imply or suggest endorsement, approval, sponsorship, or association unless explicitly agreed to by Springer Nature in writing;
- 4. use bots or other automated methods to access the content or redirect messages
- 5. override any security feature or exclusionary protocol; or
- 6. share the content in order to create substitute for Springer Nature products or services or a systematic database of Springer Nature journal content.

In line with the restriction against commercial use, Springer Nature does not permit the creation of a product or service that creates revenue, royalties, rent or income from our content or its inclusion as part of a paid for service or for other commercial gain. Springer Nature journal content cannot be used for inter-library loans and librarians may not upload Springer Nature journal content on a large scale into their, or any other, institutional repository.

These terms of use are reviewed regularly and may be amended at any time. Springer Nature is not obligated to publish any information or content on this website and may remove it or features or functionality at our sole discretion, at any time with or without notice. Springer Nature may revoke this licence to you at any time and remove access to any copies of the Springer Nature journal content which have been saved.

To the fullest extent permitted by law, Springer Nature makes no warranties, representations or guarantees to Users, either express or implied with respect to the Springer nature journal content and all parties disclaim and waive any implied warranties or warranties imposed by law, including merchantability or fitness for any particular purpose.

Please note that these rights do not automatically extend to content, data or other material published by Springer Nature that may be licensed from third parties.

If you would like to use or distribute our Springer Nature journal content to a wider audience or on a regular basis or in any other manner not expressly permitted by these Terms, please contact Springer Nature at

onlineservice@springernature.com