

FRESHWATER BIODIVERSITY IN KABUL RIVER

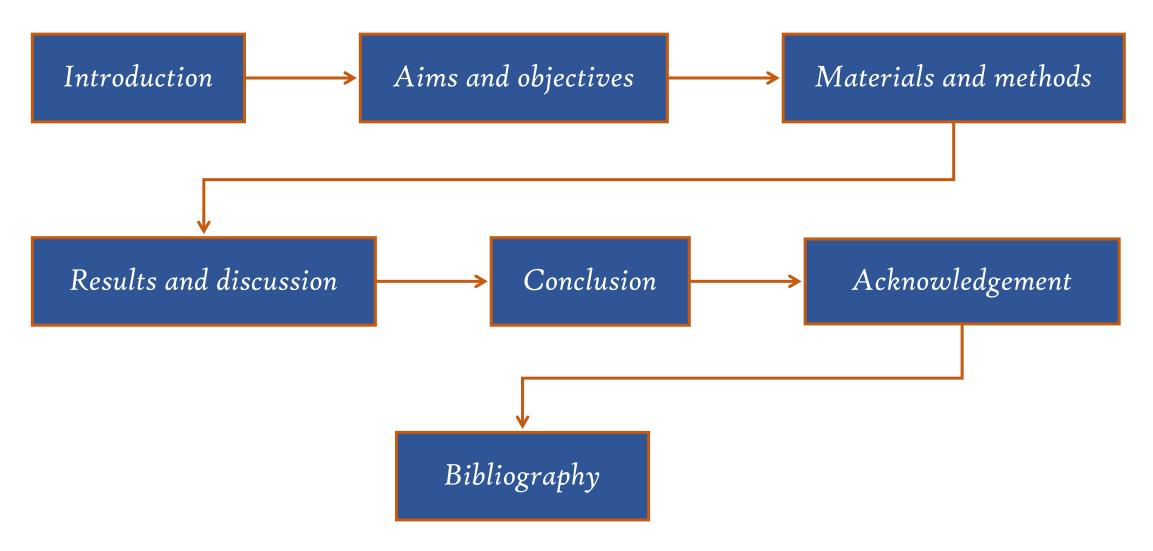
Assessment of fish diversity, distribution & threats to its conservation in Kabul River under Kabul city, Afghanistan



Ahmad Faríd Habíbí

(Lecturer) Faryab University, Faryab Province, Afghanistan Email: <u>ahmadfaridhabibi67@gmail.com</u>

PRESENTATION OUTLINE



INTRODUCTION

What are fish? Why they are important?
 Diversity of fish fauna in the world.
 Threats to the conservation of fish and rationale of the research.

What are fish? Why they are important?

• Fish are vertebrates that have gills and live in water.

(Bagur 2009; Berra 2001, 2008; Keat-Chuan Ng 2017)

• Fish are the diverse group of vertebrates in the world.

(Powers 1989; Ravi and Venkatesh 2008)

 \checkmark Fish plays a critical role in functioning aquatic ecosystem (Dudgeon et al. 2006).

✓ Are an indicator to assess the health of an ecosystem (Allan 2004; Wu et al. 2014).

✓ Fishes also contribute to food security in the world (FAO $_{2014}$).

✓ Among fishes, freshwater fishes are the most threatened group of vertebrates in the world (Reid et al. 2013)

Diversity of fish fauna in the world

World:

- There are 34,300 species of fish in the world as per the list in FishBase (Froese and Pauly 2019).
- The Himalayan region holds a variety of fish species of which most are cold-water hill stream fishes.

Afghanistan:

- Coad (2015) reported that there are 85 species of fishes belonging to 10 families in the landlocked country of Afghanistan.
- However, 125 species (all freshwater species) are currently present in Afghanistan as of February 2020 per the list in FishBase (Froese and Pauly 2019).

Threats to the conservation of fish and rationale of the research

- Several studies on the fishes have been conducted throughout the world, BUT in Afghanistan, such studies are very much limited.
- Several fishes found in the country are believed to be endemic (UNEP 2003).
- In Afghanistan, water pollution is a significant threat to freshwater ecosystem (Weir 2018), without exception in the study area.
- Pollution of Kabul river in the Kabul city were mainly caused by:
 - The release of industrial effluents,
 - Domestic waste, and
 - development activities

(damaging the aquatic habitat)

AIMS/OBJECTIVES

Aims/Objectives

The study aims to achieve the following objectives:

- Assess the diversity of fish composition in the Kabul river under Kabul city;
- Study distribution of fish species recorded from the area in different sampling sites along the altitude (downstream to upstream); and
- Evaluate abundance of fish fauna in the Kabul River under Kabul city, Afghanistan.

MATERIALS & METHOD

- 1. Study area
 - 2. Methods
 - a. Fish sampling
 - b. Data analysis

Study area

- The study was conducted along the stretch of Kabul River within the Kabul City.
- Located at 34°32'33.59"N 68°48'10.79"E.
- Elevation: 1,791 meter above sea level (masl).
- **Precipitation**: >312 millimetres (mm) annually.
- Rarer precipitation in summer months (NEPA 2007).
- Temperature: Ranges from 4.3°C to 19.6°C.
- The area is densely populated (Mack et al. 2009).
- Kabul River is home to diverse river fish including globally endangered Golden mahseer (Tor putitora) (UNEP 2008).
- Use of river: Irrigation, effluent and waste disposal, watering livestock, and fishing.

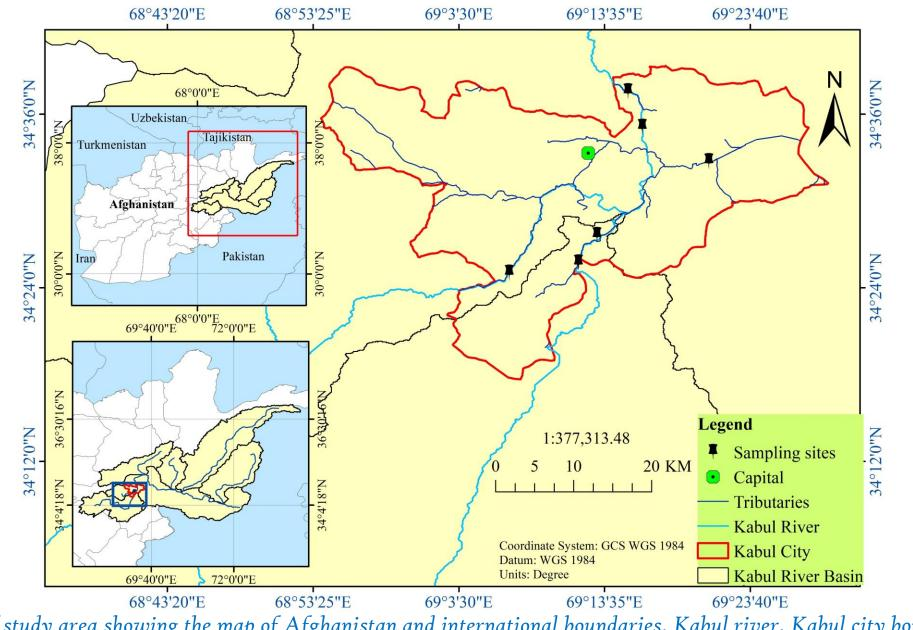


Fig. Map of study area showing the map of Afghanistan and international boundaries, Kabul river, Kabul city boundary, Kabul river basin, tributaries, and sampling sites

Study area division:

- Six sampling sites along the altitudinal gradient.
- 3 each sampling sites in Upstream and Downstream.

Sampling	Sampling	Geographi	Elevation (m)	
stations	sites	Latitude (D.M.S)	Longitude (D.M.S)	
	Sı	34°25'2.86"N	69°6'59.65''E	1919
L	S2	34°25'45.24''N	69°11'46.29''E	1814
	S ₃	34°27'39.25"N	69°13'3.40"E	1797
	S4	34°37'35.47"N	69°15'12.38''E	1761
Downstream	S5	34°35'8.41"N	69°16'12.09''E	1782
	S6	34°32'45.27''N	69°20'48.21''E	1776

Methods

Fish Sampling

• Using the expertise of the local fisherman, ichthyofaunal sampling was done in the selected sampling sites.

- Gill nets and fishing traps were used.
- The fishes were counted and identified to species level on the spot and released back to the river.

• Species that are unable to identify by the project team on the spot were photographed and recorded all the required information in the field for further identification and further study by consulting with experts and referring available literatures.

• Following Mishra (1959), Talwar and Jhingran (1991) Jayaram (1981, 1999), and Coad (2014), taxonomical studies of the fish fauna collected from the study area were performed.

Analysis of Data:

• Statistical analysis like Mann-Whitney U test was performed using IBM SPSS Statistics 23.0:

- to study the significance of species abundance between upstream and downstream.

• Dendrogram of Bray-Curtis coefficients of similarity (Bray and Curtis 1957) and rank abundance plot of sites were generated using BioDiversity Professional version 2.0 (McAleece 1999).

• Biodiversity indices like Shannon-Wiener diversity index (Shannon and Wiener 1949), Simpson Index (Simpson 1949), Simpson's Diversity (Pielou 1969), Pielou Evenness Index (Pielou 1975), Margalef's Richness Index (Margalef 1958), and Menhinick's Index (Menhinick 1964) and Sorensen's Similarity Coefficient (Dice 1945; Sørensen 1948) were calculated.

RESULTS AND DISCUSSION

Fish composition
 Species abundance
 Diversity and richness of fish species
 Freshwater Ichthyofauna Conservation

Fish composition

Table: Overall fish species composition in Kabul river under Kabul city

Order	Family	Genus	Species	N	%
Cypriniformes	Cyprinidae	Alburnoides	Alburnoides holciki	90	7.6
Cypriniformes	Cyprinidae	Ctenopharyngodon	Ctenopharyngodon idella	54	4.5
Cypriniformes	Cyprinidae	Cyprinus	Cyprinus carpio	36	3.0
Cypriniformes	Cyprinidae	Hypophthalmichthys	Hypophthalmichthys molitrix	81	6.8
Salmoniformes	Salmonidae	Oncorhynchus	Oncorhynchus mykiss	198	16.6
Salmoniformes	Salmonidae	Salmo	Salmo trutta	18	1.5
Cypriniformes	Cyprinidae	Schizothorax	Schizothorax esocinus	228	19.2
Cypriniformes	Cyprinidae	Schizothorax	Schizothorax sp.	420	35.3
Cypriniformes	Cyprinidae	Tariqilabeo	Tariqilabeo diplochilus	48	4.0
Cypriniformes	Cyprinidae	Tariqilabeo	Tariqilabeo sp.	12	1.0
Cichliformes	Cichlidae	Coptodon	Coptodon zillii	5	0.4

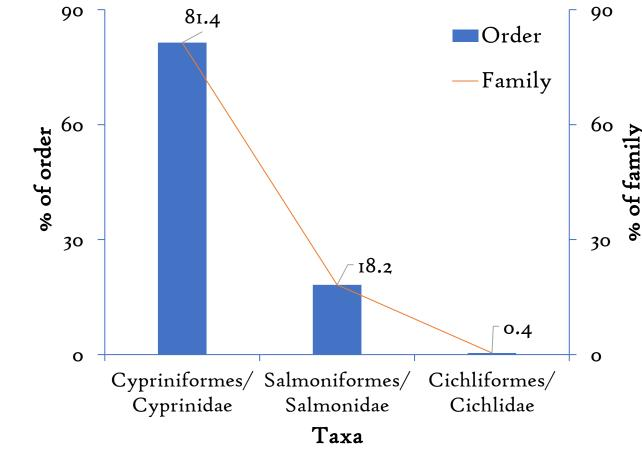


Fig: Composition of fishes based on order and family.

- Total of 1,190 fishes were collected from the study area.

- Order Cypriniformes was most dominant group with 81.4% (n = 969) of total individuals.

Similar dominance was also
reported by Saund et al. (2012),
Shendge (2007), Shinde et al. (2009),
Vijaylaxmi et al. (2010), Aryani
(2015), and Akhi et al. (2020).

- Cyprinids can live in cold waters, can tolerate very low oxygen level, and some feeds on other fish species as well (Royce 1996).

- Cyprinidae was found to be most dominant family.
- Ubharhande and Sonawane (2012), Dau and Parkash (2009), Cunico et al.
 (2011), Choubey and Qureshi (2013), Mohsin et al. (2013), Verma (2019), Hu et al. (2019), and Herawati et al. (2020) reported the same.
- Cyprinidae in one of the most diverse predominant fish families (Boschung and Mayden 2004; Shen et al. 2016).
- Are also pollution tolerant family with more than 2000 species and 210 genera (Grabarkiewicz and Davis 2008).
- While rating 76 Cyprinidae species, 17% of them are pollution tolerant and 47% of the fish are found to be tolerating pollution intermediately (Barbour et al. 1999; Grabarkiewicz and Davis 2008).
- Their ability to survive in the unclean habitat validates the dominance of Cyprinidae in the most polluted part of Kabul River (Kabul city).

Species abundance

- Schizothorax sp. was highly abundant in the sites S_2 (n = 76) and S_3 (n = 117) followed by Schizothorax esocinus.
- In S1, Oncorhynchus mykiss (n = 44) was abundant species followed by S. esocinus (n = 31)

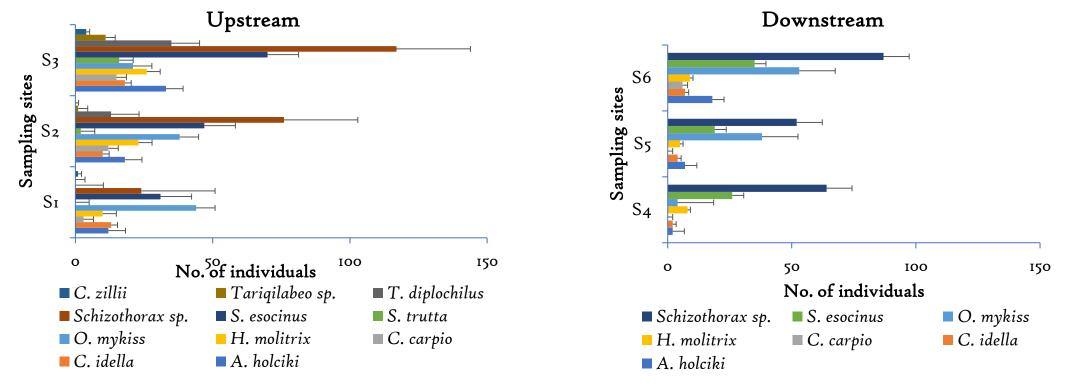
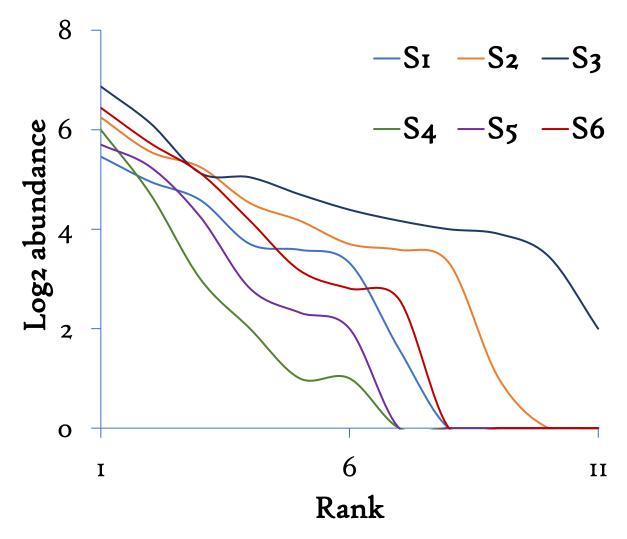


Fig. Species abundance in different sampling sites of upstream and downstream.



- Almost all species recorded from the area are abundant in S3 and S2.

 The rank abundance curve or Whittaker plot, generated following Whittaker (1965) for Log₂ abundance data of all the six sites also showed high species abundance in S3 followed by S2.

Fig. Rank abundance plot of all the six sites showing species abundance, richness and evenness;

- Overall, in upstream, Schizothorax sp. was abundant (n = $217, 72.33 \pm 46.61$).
- Schizothorax esocinus (n = 148, 49.33 \pm 19.60) and Oncorhynchus mykiss (n = 103, 34.33 \pm 11.93) were the second and third most abundant species.
- Coptodon zillii (n = 5, 1.67 \pm 2.08) was least abundant fish species in the upstream.
- In the downstream, Schizothorax sp. $(n = 203, 67.67 \pm 17.79)$ was <u>most abundant</u> and Cyprinus carpio $(n = 6, 2 \pm 3.46)$ was <u>least abundant</u>.
- Pandey et al. (2018) also found abundance and dominance of *Schizothorax sp.* in rivers in Uttarakhand, India.
- Similar report on the abundance of schizothoracines were also reported in Tibetan Plateau (Zhang et al. 2017; Ma et al. 2020).
- Moreover, Kabul is a cold place located at 1,791masl and the lowest temperature recorded at night was -17°C (Aljazeera 2012, February 21).
- Schizothoracines are the cold-water species, living at about 3,323 masl (Petr et al. 2002).
- Thus, abundance of schizothoracines in the Kabul city were mainly correlated with cold weather.

Table: Mean species abundance with standard deviation in upstream and downstream sites

	t	Jpstream	Downstream		
Species	No. of individuals	Mean ± Standard Deviation	No. of individuals	Mean ± Standard Deviation	
Alburnoides holciki	63	21.00 ± 10.82	27	9.00 ± 8.19	
Ctenopharyngodon idella	41	13.67 ± 4.04	13	4.33±2.52	
Cyprinus carpio	30	10.00 ± 6.24	6	2.00 ± 3.46	
Hypophthalmichthys molitrix	59	19.67 ± 8.50	22	7.33 ± 2.08	
Oncorhynchus mykiss	103	34.33 ± 11.93	95	31.67 ± 25.11	
Salmo trutta	18	6.00 ± 8.72	-	-	
Schizothorax esocinus	148	49.33 ± 19.60	80	26.67 ± 8.02	
Schizothorax sp.	217	72.33 ± 46.61	203	67.67 ± 17.79	
Tariqilabeo diplochilus	48	16.00 ± 17.69	-	-	
Tariqilabeo sp.	12	4.00 ± 6.08	-	-	
Coptodon zillii	5	1.67 ± 2.08	-	-	

- Overall, fish abundance in upstream (n = 744) was found to be <u>higher</u> than downstream (n = 446).
- This result is in <u>contrary</u> to the findings reported by Tiemann et al. (2004).
- But, <u>Mann-Whitney test</u> reveals that fish abundance in upstream (67.64 ± 64.89) and downstream (63.71 ± 70.28) was <u>not significantly different</u> (U = 35, z = -.317, p = .751, r = -.075).
- As per the <u>cluster analysis</u>, S2 and S6 had a parallel Bray-Curtis similarity in their species abundance of about 83%. S1, S5, S2, and S3 had a common similarity of about 74%, indicating similarity in species abundance.
- Nevertheless, species present in the upstream like Salmo trutta, Tariqilabeo diplochilus, Tariqilabeo sp., and Coptodon zillii were not recorded from the downstream sites.
- This was mainly because of high intensity of ongoing habitat degradation caused by the discharging industrial waste and sewage directly into the river system, construction activities, high density of population and other anthropogenic activities in the downstream area.

	Group	N	Mean Rank	Mean Sum	U	Z	Þ	r
Species	Upstream	II	9.82	108	35	317	·751	075
abundance	Downstream	7	9.00	63				

Table: Mann-Whitney U test result of species abundance between upstream and downstream

U: Mann-Whitney U test; z: z statistics; p: significance value; r: effect size

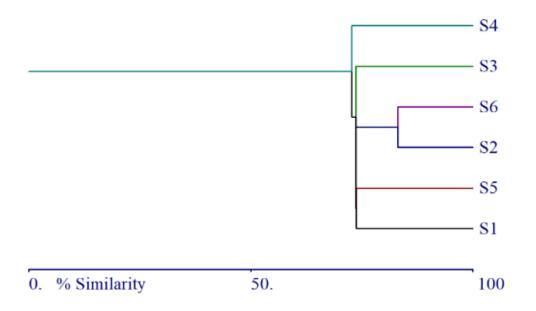
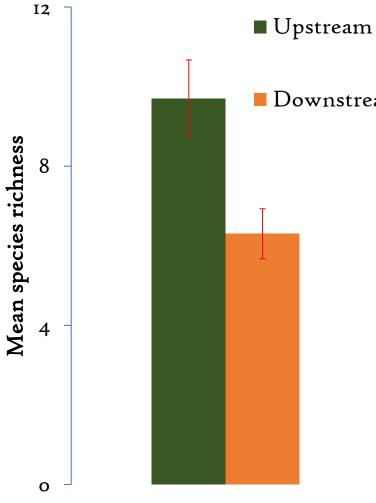


Fig. Cluster analysis (single linkage) based on the Bray-Curtis index of similarity applied to the fish abundance

Diversity and richness of fish species



Downstream

- In terms of species richness, the rank abundance plot illustrated high richness in S3 and S2.
- The high species richness in S3 and S2 were also indicated by Margalef's Diversity Index (D_{Mg}) (1.69 and 1.64 respectively).
- Nevertheless, sampling sites S2 and S3, S1 and S6, S4 and S6, and S5 and S6 indicated having similarity of 95%, 93%, 92% and 92% between them, respectively.
- Sorenson's Similarity Coefficient value between S3, S4 and S5 (CC = 0.71) was the lowest, which also shows 71% of similarity between them.

Table: Sorenson's Similarity Coefficient (whose value ranges from 0 to 1) showing degree of similarity among sampling sites.

	Sı	S2	S3	S4	S5	S6
Sı	1.00	0.78	0.84	o.86	o.86	<u>0.93</u>
S2		1.00	0.95	0.75	0.75	0.82
S3			1.00	0.71	0.71	0.78
S4				1.00	1.00	<u>0.92</u>
S5					1.00	<u>0.92</u>
S6						1.00

- Altogether, upstream sites recorded 11 species and 7 species for downstream sites.
- High richness in upstream ($D_{Mn} = 0.63 \pm 0.05$, $D_{Mg} = 1.59 \pm 0.15$) was supported by <u>Menhinick's Index (D_{Mn} </u>) and <u>Margalef's Diversity Index (D_{Mg})</u>.
- For downstream, Menhinick's Index and Margalef's Diversity Index were 0.53 ±
 0.05 and 1.07 ± 0.04 correspondingly, which was inconsiderably less than upstream.

Table: Mean ± standard deviation of Menhinick's Index and Margalef's Diversity Index for upstream and downstream sites in Kabul city.

Dimension Indiana/Sites	U	lpstream	Downstream	
Diversity Indices/ Sites	Mean	SD	Mean	SD
Menhinick's Index (D _{Mn})	0.63	0.05	0.53	0.05
Margalef's Diversity Index (D _{Mg})	1.59	0.15	1.07	0.04

- The most diverse site among all was S₃ with <u>Shannon-Wiener diversity index (H')</u> of 2.04 <u>and Simpson's</u> <u>Diversity (D_r)</u> of 0.83.
- S₄ (H' = 1.12, $D_1 = 0.57$) was the site with <u>less diversity</u>.
- In the same way, species evenness was also high in S3 with <u>Pielou Evenness Index (J'</u>) of 0.85 and less evenness score for S4 (J'=0.62).

Diversity Indices/ Sites	Sı	S2	S3	S4	S5	S6
Total No. of Individuals (N)	138.00	240.00	366.00	106.00	125.00	215.00
Species richness (S)	8.00	10.00	<u>11.00</u>	<u>6.00</u>	<u>6.00</u>	7.00
Menhinick's Index (D _{Mn})	<u>o.68</u>	0.65	0.57	0.58	0.54	<u>0.48</u>
Margalef's Diversity Index (D _{Mg})	I.42	1.64	<u>1.69</u>	1.07	<u>1.04</u>	1.12
Shannon-Wiener diversity index (H')	1.75	1.90	<u>2.04</u>	<u>1.12</u>	1.41	1.56
Pielou Evenness Index (J')	0.84	0.82	<u>0.85</u>	<u>0.62</u>	0.79	0.80
Simpson Index (D)	0.20	0.19	<u>0.17</u>	0.43	0.29	0.26
Simpson's Diversity (D,)	0.80	0.81	<u>0.83</u>	<u>0.57</u>	0.71	0.74

- All in all, diversity was high in upstream ($H' = 1.90 \pm 0.15$, $D_1 = 0.81 \pm 0.02$).
- Species evenness was also high in upstream $(J' = 0.84 \pm 0.01)$.
- Tawari-Fufeyin and Ekaye (2007) also reported high species diversity and evenness in upstream.

Table: Mean ± standard deviation of diversity indices for upstream and downstream sites in Kabul city.

Dimension Indiana/Sites	Up	stream	Downstream	
Diversity Indices/ Sites	Mean	SD	Mean	SD
Shannon-Wiener diversity index (H')	1.90	0.15	1.36	0.22
Pielou Evenness Index (J')	0.84	0.01	0.74	0.10
Simpson Index (D)	0.19	0.02	0.33	0.09
Simpson's Diversity D ₁)	0.81	0.02	0.67	0.09

- However, all these challenges the universal trend in river system for ichthyofaunal diversity and richness to increase from upstream to downstream.

(Hermoso et al. 2011; Negi and Mamgain 2013; Bayley and Li 1994; Dey and Sarma 2018; Vannote et al. 1980; Matthews 1998).

- The high species richness and diversity in upstream in the study area may be due to constant flow of river, less modification of land use, less pollution and fewer developmental activities.
- Urban activities like constructions leading to land use change, adding pollution and nutrients to the river system, varying hydro-morphology and hydrologic flow regimes, and unstable flow (as valley remains dry in most of the winter months) will negatively effects fish richness and are found to be MORE in the downstream.

(Walsh et al. 2005; Booth 2005; Grimm et al. 2000; Wang et al. 2001; Gebrekiros 2016).

- Hence, there was less species diversity and richness in downstream, comparing to upstream.
- Still, 7 out of 11 species were shared between the upstream and downstream with Sorenson's Similarity Coefficient value of 0.78.

Freshwater Ichthyofauna Conservation

- Afghanistan is a dry and landlocked country (Breckle 2007; Wily 2015),
- But, is abundant in water resources (Qureshi 2002).
- However, 80% of water is contaminated and water pollution is a serious threat to the conservation of aquatic biodiversity and human survival (Weir 2018).
- In Kabul city, solid waste, waste water (both domestic and industrial), and open sewers are directly draining into the Kabul river (UNEP 2003);
 - exacerbated by population growth (Mack et al. 2009),
 - modifying the aquatic habitat.
- Habitat environment plays a great role in the fish composition, diversity and distribution in any stream or river system (McClendon and Rabeni 1987; Agarwal et al. 2018).
- Use of agriculture pesticides, and overfishing (Saeed 2018) were other threats to the conservation of the freshwater ecosystem in the Kabul city.

Species	Conservation status
Alburnoides holciki	Not Evaluated
Ctenopharyngodon idella	Not Evaluated
Cyprinus carpio	Vulnerable
Hypophthalmichthys molitrix	Near Threatened
Oncorhynchus mykiss	Not Evaluated
Salmo trutta	Least Concern
Schizothorax esocinus	Not Evaluated
Schizothorax sp.	
Tariqilabeo diplochilus	Not Evaluated
Tariqilabeo sp.	
Coptodon zillii	Least Concern

- This study has documented 11 fish species from the area.
- **4 species** of them are listed under IUCN Red List of Threatened Species.
- Cyprinus carpio is vulnerable (VU) species (Freyhof and Kottelat 2008) and Hypophthalmichthys molitrix is Near Threatened (NT) (Zhao 2011).
- Salmo trutta and Coptodon zillii are Least Concern (Freyhof 2011; Lalèyè 2020).
- To conserve these species and other associated species in the area, adoption of scientific fishing or sustainable fishing methods, timely monitoring of water quality, and proper management of solid waste and waste water are <u>highly recommended</u>.

CONCLUSION

- Kabul river under Kabul city is threatened by numerous anthropogenic activities.
- Fishes recorded from area were mostly from the upstream sites where the aquatic habitat was least disturbed.
- Species diversity, richness, and abundance tends to decreases as we move from upstream to downstream.
- These were mainly found to be because of intensive agriculture farming, infrastructural development, and ineffective management of waste in the downstream area, which in turn increases sedimentation, contamination, and changes the overall aquatic habitat and their functioning (Pusey et al. 2011).
- Thus, implementation of sustainable development practice was deemed essential, so as to manage the water resources and conserve its biodiversity.
- Moreover, study on physiochemical parameters of the river, aquatic macroinvertebrates and fishes, and their association needs to be carried out to generate baseline information on the aquatic biodiversity of the area and monitor water quality.

Acknowledgement

- I would like to sincerely acknowledge the funding support (*Rufford Small Grant*) provided by the <u>Rufford Foundation</u>.
- My heartfelt gratitude also goes to Dr. Ryan Thoni and Mr. Ugyen Kelzang for helping me in identification of specimens and writing the paper.
- I would like thank my field assistants, students, and my colleagues for providing necessary assistance.

Thanks!

BIBLIOGRAPHY

• Agarwal NK, Singh G, Singh H, et al. 2018. Ecological impacts of dams on the fish diversity of Bhagirathi river in central Himalaya (India). *Coldwater Fisheries Society of India* 1 (1): 74-84.

• Akhi MM, Jewel MA, Haque MA, et al. 2020. Multivariate approaches to determine the relationship between fish assemblage structure and environmental variables in Karatoya River, Bangladesh. *Community Ecology* 21:171-181. https://doi.org/10.1007/s42974-020-00015-6.

- Aljazeera. (2012, February 21). Afghanistan battles against old and snow. Retrieved March 30, 2020, from Aljazeera:
- https://www.aljazeera.com/indepth/inpictures/2012221102246504375.html
- Allan JD. 2004. Landscapes and riverscapes: the influence of land use on stream ecosystems. *The Annual Review of Ecology, Evolution, and Systematics* 35:257-284. https://doi:10.1146/annurev.ecolsys.35.120202.110122.
- Aryani N. 2015. Native species in Kampur Kanan river, Riau province Indonesia. International Journal of Fisheries and Aquatic Studies 2 (5):213-217.
- Barbour MT, Gerritsen J, Snyder BD, et al. 1999. Rapid Bioassessment Protocols for Use in Streams and Wadable Rivers: Periphyton, Benthic Macroinvertebrates and Fish, Second Edition. EPA 841-B-99-002. U.S. Environmental Protection Agency, Office of Water, Washington, D.C.
- Bayley P, Li H. 1994. Riverine fisheries: In: Calow P, Petts GE (Eds) The river handbook: hydrological and ecological principles. Blackwell, Boston, pp 251-281.
- Bhatt JP, Pandit MK. 2016. Endangered Golden Masheer Tor putitora Hamilton: a review of natural history. Reviews in Fish Biology and Fisheries 26 (1):25-38.
- Booth DB. 2005. Challenges and prospects for restoring urban streams: a perspective from the Pacific North West of North America. Journal of the North American Benthological Society 24 (3):724-737.
- Boschung HT, Mayden RL. 2004. Fishes of Alabama. Smithsonian Institution, Washington. pp. 736.
- Bray JR, Curtis JT. 1957. An ordination of upland forest communities of southern Wisconsin. Ecological Monographs 27:325-349.
- Breckle SW. 2007. Flora and vegetation of Afghanistan. Basic and Applied Dryland Research 1 (2):155-194.
- Broshears RE, Akbari MA, Chornack MP, et al. 2005. Inventory of Ground-Water Resources in the Kabul Basin, Afghanistan. U.S. Geological Survey.
- Choubey K, Qureshi Y. 2013. Study of ichthyofaunal biodiversity of Rajnandgaon town, CG, India. International Research Journal of Biological Sciences 2 (2):21-24.
- Coad BW. 2014. Fishes of Afghanistan. Pensoft Publishers.
- Coad BW. 2014. Native fish biodiversity in Afghanistan. Iranian Journal of Ichthyology 2 (4):227-234.
- Cunico AM, Allan JD, Agostinho AA. 2011. Functional convergence of fish assemblages in urban streams of Brazil and the United States. Ecological Indicators 11 (5):1354-1359.
- Dau A, Parkash C. 2009. Distribution and abundance of fish populations in Herike wetland-A Ramsar site in India. Journal of Environmental Biology 30 (2):247-251.
- Dey A, Sarma D. 2018. Diversity, distribution and conservational approach of hillstream ornamental fishes in Manas river, India: An eastern hotspot region. Journal of Coldwater Fisheries 1 (1):103-112.
- Dice LR. 1945. Measurement of the amount of ecologic association between species. Ecology 26 (3):297-302.
- Dudgeon D, Arthington AH, Gessner MO, et al. 2006. Freshwater biodiversity: importance, threats, status and conservation challenges. Biological reviews 81 (2):163-182.

- FAO. 2014. The State of World Fisheries and Aquaculture 2014: Opportunities and Challenges. Food and Agriculture Organization.
- Freyhof J. 2011. Salmo trutta. The IUCN Red List of Threatened Species 2011: e.T19861A9050312. https://dx.doi.org/10.2305/IUCN.UK.2008.RLTS.T19861A9050312.en. Downloaded on 20 March 2020.
- Freyhof J, Kottelat M. 2008. *Cyprinus carpio. The IUCN Red List of Threatened Species* 2008: e.T6181A12559362. https://dx.doi.org/10.2305/IUCN.UK.2008.RLTS.T6181A12559362.en. Downloaded on 20 March 2020.
- Froese R, Pauly D. 2019. FishBase. World Wide Web electronic publication. http://www.fishbase.org, version (12/2019).
- Gebrekiros ST. 2016. Factors Affecting Stream Fish Community Composition and Habitat Suitability. Journal of Aquaculture and Marine Biology 4 (2):00076.
- https:/doi.org/10.15406/jamb.2016.04.00076.
- Grabarkiewicz J, Davis W. 2008. An introduction to freshwater fishes as biological indicators. EPA-260-R-08-016. U.S. Environmental Protection Agency, Office of Environmental Information, Washington, DC.
- Grimm NB, Grove JM, Pickett STA, et al. 2000. Integrated approaches to longterm studies of urban ecological systems. *BioScience* 50 (7):571-584.
- Herawati T, Syaiful M, Bangkit I, et al. 2020. Fish community structure before reservoir inundation in Cipanas, West Java. In IOP Conference Series: Earth and Environmental Science Vol. 535, No. 1, p. 012059. IOP Publishing.
- Hermoso V, Clavero M, Blanco-Garrido F, et al. 2011 Invasive species and habitat degradation in Iberian streams: an analysis of their role in freshwater fish diversity loss. *Ecological* Applications 21 (1):175–188
- Hu M, Wang C, Liu Y, et al. 2019. Fish species composition, distribution and community structure in the lower reaches of Ganjiang River, Jiangxi, China. Scientific Reports 9:10100. https://doi.org/10.1038/s41598-019-46600-2.
- Jayaram KC. 1981. The freshwater fishes of India, Pakistan, Bangladesh, Burma and Sri Lanka. A handbook. Zoological Survey of India, Calcutta.
- Jayaram KC. 1999. The fresh water fishes of Indian region. Narendra Publishing, House, Delhi.
- Lalèyè P. 2020. Coptodon zilli. The IUCN Red List of Threatened Species 2020: e.T183163A64508317. https://dx.doi.org/10.2305/IUCN.UK.2020-2.RLTS.T183163A64508317.en. Downloaded on 20 March 2020.
- Ma Q, He K, Wang X, et al. 2020. Better resolution of Cytochrome b than Cytochrome c Oxidase Subunit I to Identify Schizothorax Species (Teleostei: Syprinidae) from the Tibetan Plateau and Its Adjacent Area. DNA and Cell Biology 39 (4):579-598.
- Mack TJ, Akbari MA, Chornack MP, et al. 2009. Water resources availability in Kabul, Afghanistan: a conceptual simulation integrating climatologic, hydrogeologic, geochemical, and remotely sensed data. Program with Abstracts. In Second Hindu Kush Conference, Symposia and Workshops for Geoscientists, Engineers, Planners, Archeologists and Investors (pp. 27-79).
- Margalef R. 1958. Temporal succession and spatial heterogeneity in phytoplankton. In: Perspectives in Marine biology, Buzzati-Traverso (ed.), University of California Press, Berkeley, pp.323-347.
- Matthews WJ. 1998. Patterns in freshwater fish ecology. Chapman and Hall, New York.
- McAleece N. 1999. BioDiversity Pro, Version 2.00. The Natural History Museum and the Scottish Association for Marine Science.
- McClendon DD, Rabeni CF. 1987. Physical and biological variables for predicting population characteristics of the small mouth bass and rock bass in an Ozark stream. North American Journal of Fisheries Management 7:46-56.
- Menhinick EF. 1964. A comparison of some species individual diversity indices applied to samples of field insects. *Ecology* 45:589-861.
- Mishra KS. 1959. An aid to identification of the common commercial fishes of India and Pakistan. Record of the Indian Museum 1-4 (57):172-177.
- Mohsin AB, Haque SM, Galib SM, et al. 2013. Seasonal abundance of fin fishes in the Padma River at Rajshahi district, Bangladesh. World Journal of Fish and Marine Sciences 5 (6):680-685.

- Negi RK, Mamgain S. 2013. Species diversity, abundance and distribution of fish community and conservation status of Tons River of Uttarakhand State, India. Journal of Fisheries and Aquatic Scoences 8 (5):617-626.
- NEPA. 2007. Afghanistan Initial National Communication to the United Nations Framework Convention on Climate Change. National Environmental Protection Agency, Islamic Republic of Afghanistan
- Pandey N, Kumar P, Ali S, et al. 2018. Role of small tributaries in ichthyofaunal diversity of rivers in Uttarakhand. Journal of Coldwater Fisheries 1(1):89-96.
- Petr T, Swar DB, Swar SB. editors. 2002. Cold water fisheries in the trans-Himalayan countries (No. 431). Food and Agriculture Organization.
- Pielou EC. 1975. Ecological diversity. Wiley, New York, pp. 165.
- Pielou EC. 1969. An introduction to mathematical ecology. Wiley, New York, USA.
- Powers DA. 1989. Fish as model systems. Science 246 (4928):352-358.
- Pusey BJ, Warfe DM, Townsend SA, et al. 2011. Conditions, impacts and threats to aquatic biodiversity. Pusey BJ, editor. Aquatic biodiversity in northern Australia: patterns, threats and future. Darwin: Charles Darwin University Press.
- Qureshi AS. 2002. Water Resources Management in Afghanistan: The Issues and Options (Vol. 49). International Water Management Institute.
- Ravi V, Venkatesh B. 2008. Rapidly evolving fish genomes and teleost diversity. Current opinion in genetics and development 18 (6):544-550.
- Reid GM, Contreras MacBeath T, Csatádi K. 2013. Global challenges in freshwater-fish conservation related to public aquariums and the aquarium industry. International Zoo Yearbook 47 (1):6-45.
- Royce WF. 1996. Introduction to the Practice of Fishery Science, Revised Edition: 1st Edition. Elsevier. https://doi.org/10.1016/B978-0-12-600952-1.X5000-2
- Saeed A. 2018, May 17. Overfishing, pollution and climate change have put Kabul river's Sher Mahi fish in trouble. Retrieved on March 13, 2020, from Scroll.in:

https://scroll.in/article/877676/overfishing-pollution-and-climate-change-have-put-Kabul-rivers-sher-mahi-fish-in-trouble

- Saund TB, Thapa JB, Bhatt HP. 2012. Fish Diversity at Pancheshwar Multipurpose Project Area in Mahakali River. Nepal Journal of Science and Technology 13 (2):225-230.
- Shannon CE, Wiener W. 1949. The mathematical theory of communication. Urbana, University of Illinois Press, pp. 177.
- Shen Y, Guan L, Wang D, et al. 2016. DNA barcoding and evaluation of genetic diversity in Cyprinidae fish in the midstream of the Yangtze River. Ecology and Evolution 6 (9):2702-2713.
- Shendge AN. 2007. Study of fish diversity in Nira River. Journal of the Indian Fisheries Association 34:15-19.
- Shinde SE, Pathan TS, Raut KS, et al. 2009. Fish biodiversity of Pravara River at Pravara Sangam District Ahmednagar, (MS) India. World Journal of Zoology 4 (3):176-179.
- Simpson EH. 1949. Measurement of diversity. Nature 163:688.
- Sørensen T. 1948. A method of establishing groups of equal amplitude in plant sociology based on similarity of species and its application to analyses of the vegetation on Danish commons. The Royal Danish Academy of Sciences and Letters 5 (4):1-34.
- Spencer CN, King DL. 1984. Role of fish in regulation of plant and animal communities in eutrophic ponds. Canadian Journal of Fisheries and Aquatic Sciences 41 (12):1851-1855.
- Talwar PK, Jhingran AG. 1991. Inland Fishes of India and Adjacent Countries Vol-1&2. Oxford and OBH Publishing Co. Pvt. Ltd.
- Tawari-Fufeyin P, Ekaye SA. 2007. Fish species diversity as indicator of pollution in Ikpoba river, Benin City, Nigeria. Reviews in Fish Biology and Fisheries 17 (1):21-30.
- Tiemann JS, Gillette DP, Wildhaber ML, et al. 2004. Effects of Lowhead Dams on Riffle-Dwelling Fishes and Macroinvertebrates in a Midwestern River. Transactions of the American Fisheries Society 133 (3):705-717.
- Turner GF. 1999. What is a fish species? Reviews in Fish Biology and Fisheries 9 (4):281-297.
- Ubharhande SB, Sonawane SR. 2012. Study of freshwater fish fauna and water quality at Paintakli dam from Buldhana district, (M.S) India. Journal of Experimental Sciences 3 (7):4-8.
- UNEP. 2003. Afghanistan: Post-conflict Environmental Assessment. United Nations Environment Program, Nairobi, Kenya

• UNEP. 2008. Biodiversity profile of Afghanistan: An output of the national capacity needs self-assessment for global environment management (NCSA) for Afghanistan. United Nations Environment Program, Kabul, Afghanistan.

- Vannote RL, Minshall GW, Cummins KW, et al. 1980. The river continuum concept. Canadian Journal of Fisheries and Aquatic Science 37:130–137.
- Verma AK. 2019. A study of fish distribution in Balapur pond of Prayagraj (U.P.). International Journal on Biological Sciences 10 (1):7-10.

• Vijaylaxmi C, Rajshekhar M, Vijaykumar K. 2010. Freshwater fishes distribution and diversity status of Mullameri River, a minor tributary of Bheema River of Gulbarga District, Kamataka. International Journal of Systems Biology 2 (2).

• Walsh CJ, Fletcher TD, Ladson AR. 2005. Stream restoration in urban catchments through redesigning storm water systems: looking to the catchment to save the stream. Journal of the North American Benthological Society 24 (3):690-705.

• Wang L, Lyons J, Kanehl P. 2001. Impacts of urbanization on stream habitat and fish across multiple spatial scales. Environmental Management 28 (2):255-266.

• Weir D. 2018, June 18. The slow violence of pollution in Afghanistan. Retrieved February 15, 2020, from Conflict and Environment Observatory: https://ceobs.org/the-slow-violence-of-pollution-in-afghanistan/

• Whittaker RH. 1965. Dominance and Diversity in Land Plant Communities: Numerical relations of species express the importance of competition in community function and evolution. *Science* 147 (3655).250-260.

• Wily LA. 2015. Resolving natural resource conflicts to help prevent war: A case from Afghanistan. Livelihoods, natural resources, and post-conflict peacebuilding 115-137.

• Wu W, Xu Z, Yin X, et al. 2014. Assessment of ecosystem health based on fish assemblages in the Wei River basin, China. Environmental monitoring and assessment 186 (6):3701-3716. https://doi.org/10.1007/s10661-014-3651-7

• Zhao HH. 2011. Hypophthalmichthys molitrix. The IUCN Red List of Threatened Species 2011: e.T166081A6168056. https://dx.doi.org/10.2305/IUCN.UK.2011-2.RLTS.T166081A6168056.en. Downloaded on 20 March 2020.

• Zhang C, Tong C, Tian F, et al. 2017. Integrated mRNA and microRNA transcriptome analyses reveal regulation of thermal acclimation in Gymnocypris przewalskii: A case study in Tibetan Schizothoracine fish. *PloS one*, 12 (10):e0186433.